

PHASE 1 DELIVERY 1Q 2023

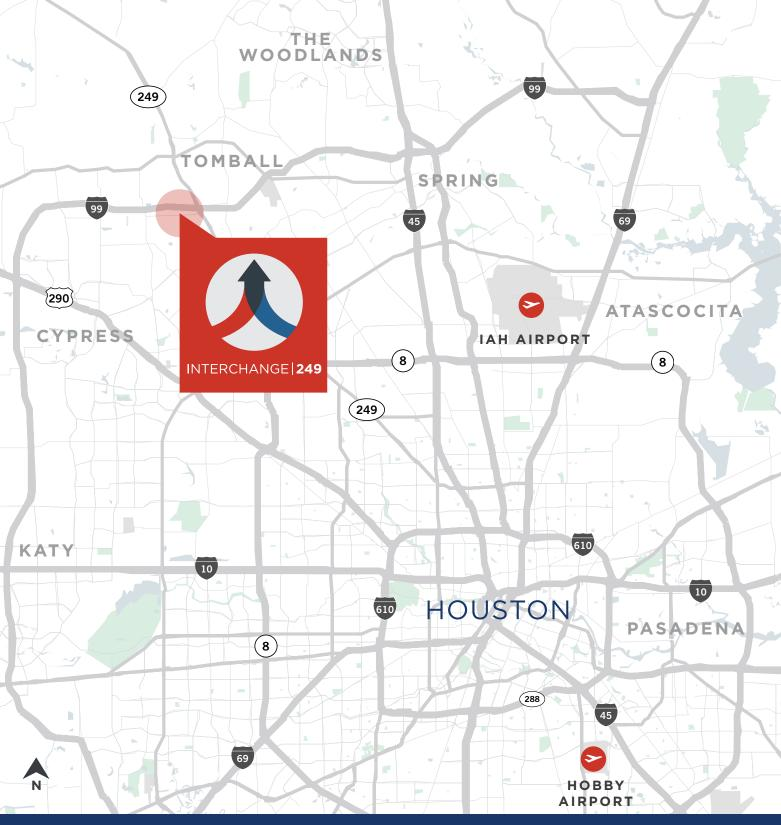
Intersection of Grand Parkway 99 and 249



THE NEW MAIN AND MAIN

Located near the intersection of Grand Parkway 99 and Highway 249, Interchange 249 offers an unparalleled location at the new main and main in Northwest Houston.

The site benefits from unmatched labor and a growing residential and commercial boom.



KEY DISTANCES



CYPRESS



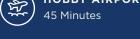
IAH AIRPORT 26 Minutes



CONROE 28 Minutes



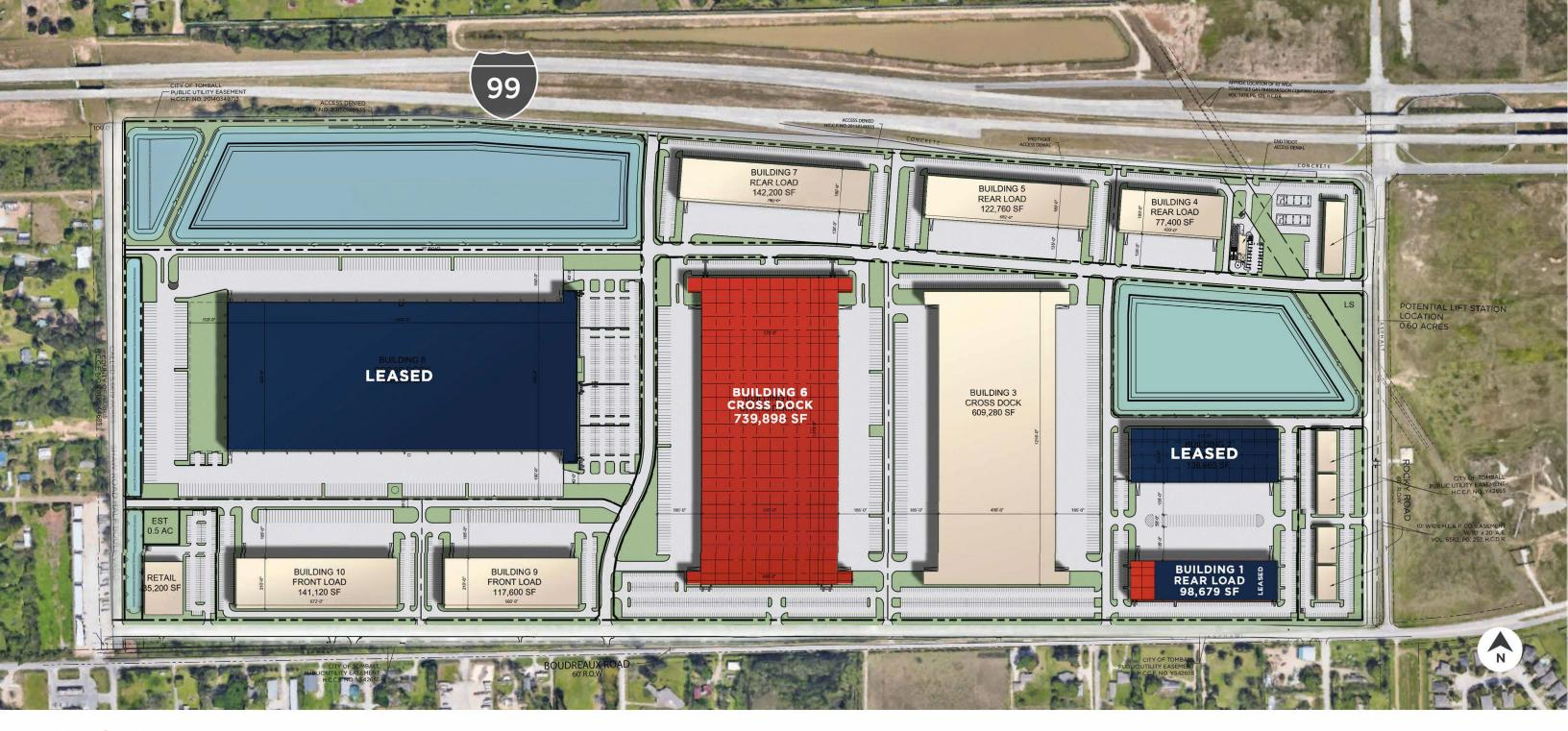












PHASE 1

DELIVERY Q1 2023

BUILDING 113804 BOUDREAUX RD

- 19,960 SF AVAILABLE
- 98,679 SF Total Building
- Rear Load
- 30' Clear
- ESFR Sprinklers
- 278 Car Parks

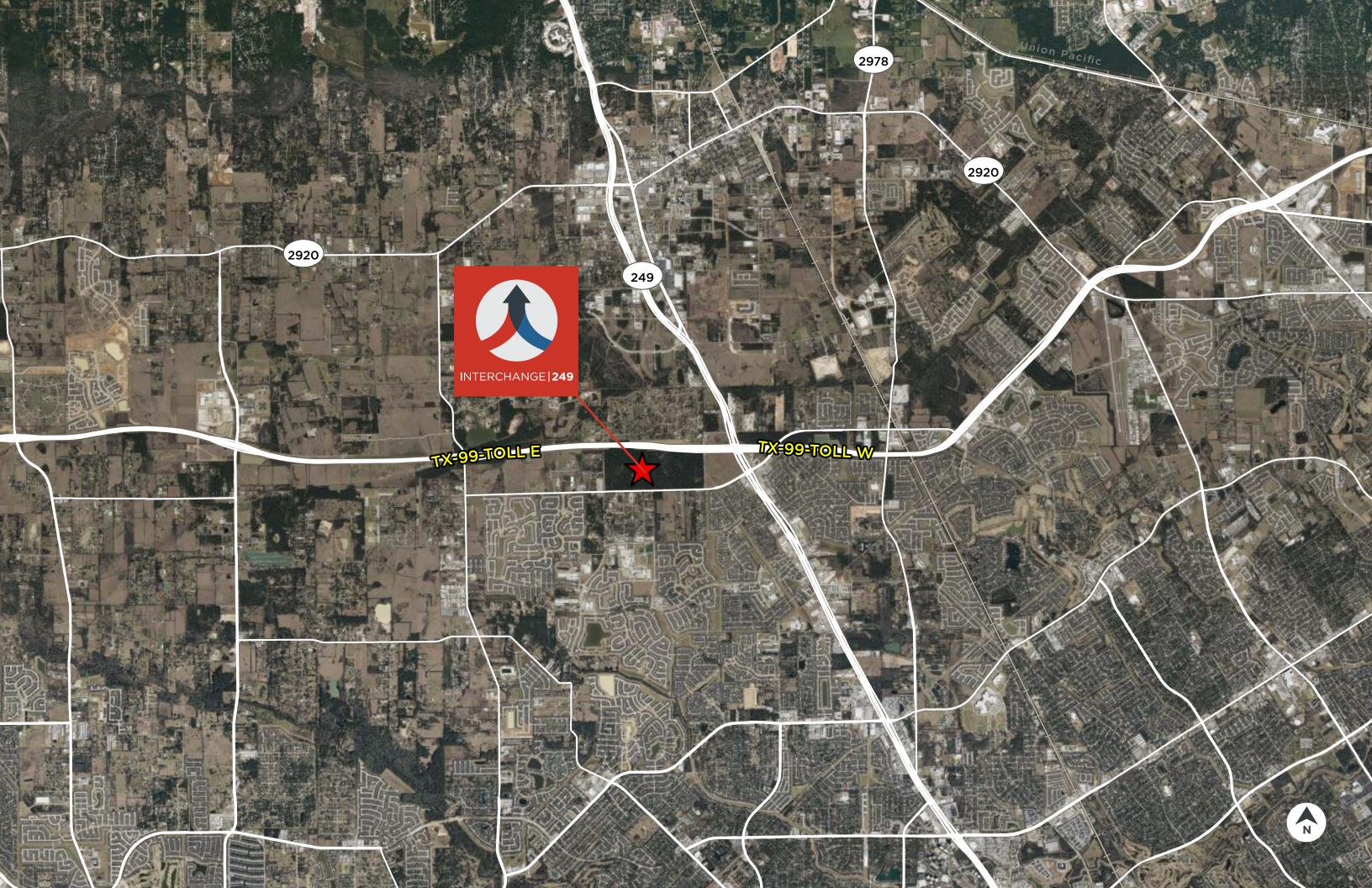
BUILDING 6 19200 HAMISH RD

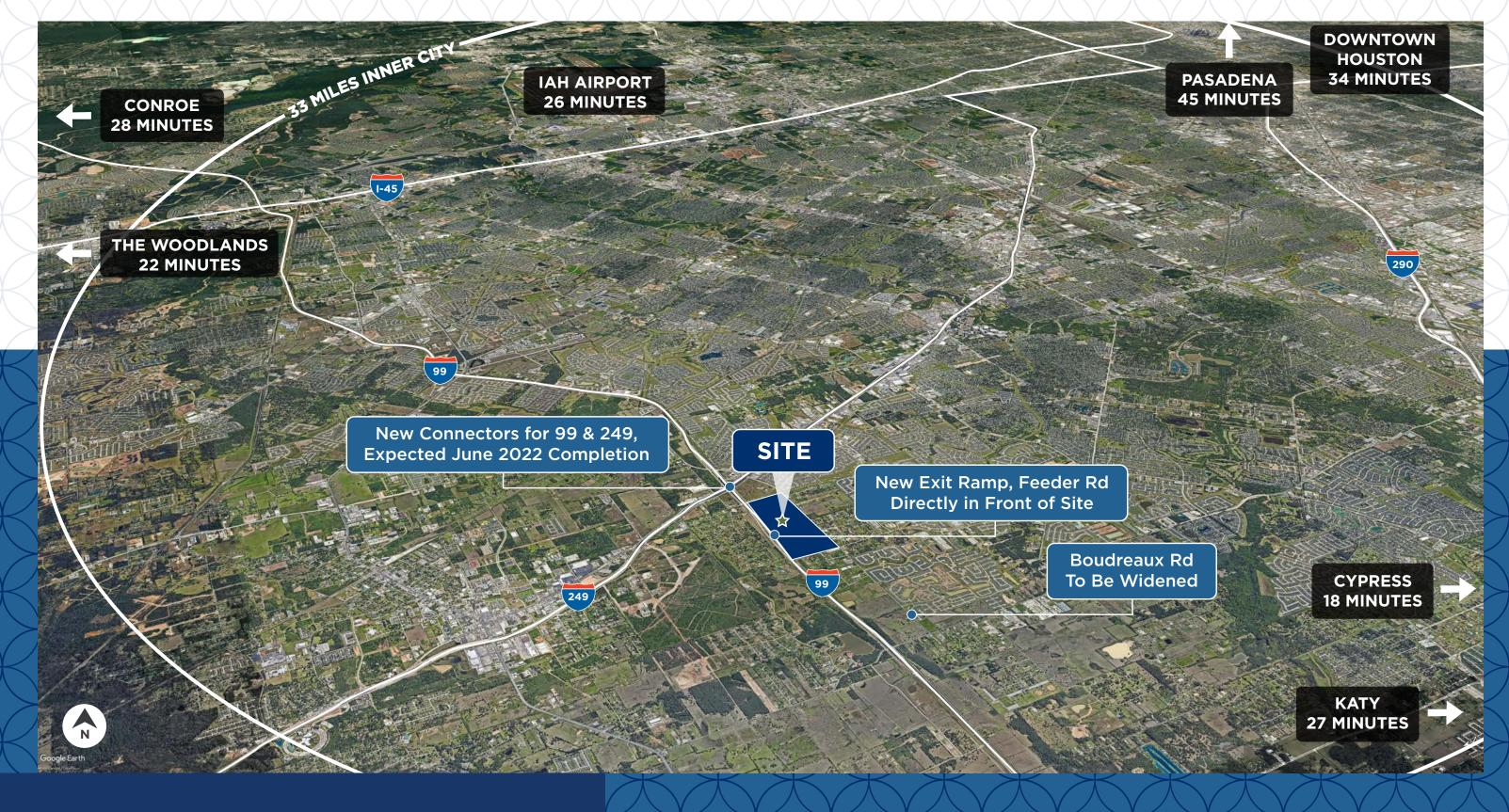
- 739,898 SF AVAILABLE
- Cross Dock
- 36' Clear
- ESFR Sprinklers
- 625 Car Parks
- 174 Trailer Parks

ADDITIONAL BUILDINGS

- BUILDING 2 138,665 SF LEASED
- BUILDING 3 609,280 SF
- BUILDING 4 77,400 SF
- BUILDING 5 122,760 SF

- BUILDING 7 142,200 SF
- BUILDING 8-910,051 SF LEASED
- BUILDING 9 117,600 SF
- BUILDING 10 141,120 SF





AN OPTIMAL LOCATION

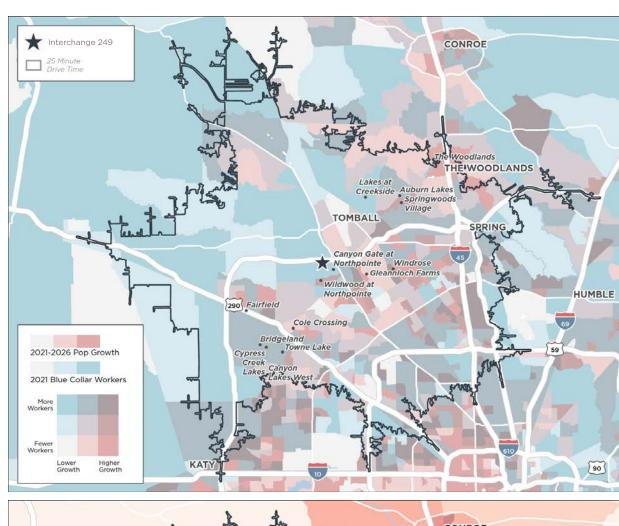
BOOMING WITH OPPORTUNITY

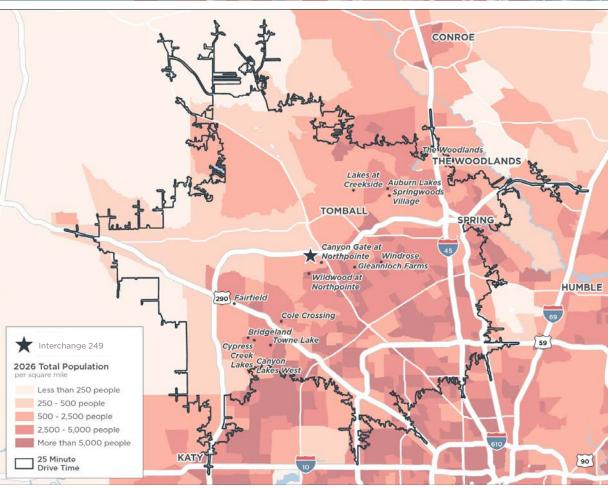
The tremendous commercial and residential progress of Northwest Houston over the past decade has highlighted the region's attractive demographic and economic figures, that together create a local economy prime for job creation and continued prosperity.

Led by a population growth rate projected to be three-times greater than the current U.S. average over the next five years, Northwest Houston also boasts a median household income nearly 20% higher than national averages.

With no signs of a local economic slowdown and booming residential growth across the region, tenants of Interchange 249 have an extraordinary opportunity to take advantage of one of America's top talent pools.

	3 Miles	5 Miles	7 Miles
POPULATION SUMMARY			
2020 Total Population	52,739	144,563	293,187
2025 Total Population	57,752	157,620	319,006
2020 - 2025 Growth Rate	9.15%	8.70%	8.50%
2020 Households	17,725	48,500	100,218
2025 Households	19,306	52,578	108,394
2020 Total Retail Consumer Expenditure	\$1,320,831,438	\$3,956,108,755	\$8,141,082,876
2025 Total Retail Consumer Expenditure	\$1,860,555,077	\$5,314,683,517	\$10,730,512,043
2020 - 2025 Retail Growth Rate	40.86%	34.32%	31.80%







JIM FOREMAN

+1 713 963 2824 jim.foreman@cushwake.com

ALLISON BERGMANN

+1 713 963 2865 allison.bergmann@cushwake.com







©2021 Cushman & Wakefield. All rights reserved. The information contained in this communication is strictly confidential. This information has been obtained from sources believed to be reliable but has not been verified. NO WARRANTY OR REPRESENTATION, EXPRESS OR IMPLIED, IS MADE AS TO THE CONDITION OF THE PROPERTY (OR PROPERTIES) REFERENCED HEREIN OR AS TO THE ACCURACY OR COMPLETENESS OF THE INFORMATION CONTAINED HEREIN, AND SAME IS SUBMITTED SUBJECT TO ERRORS, OMISSIONS, CHANGE OF PRICE, RENTAL OR OTHER CONDITIONS, WITHDRAWAL WITHOUT NOTICE, AND TO ANY SPECIAL LISTING CONDITIONS IMPOSED BY THE PROPERTY OWNER(S). ANY PROJECTIONS, OPINIONS OR ESTIMATES ARE SUBJECT TO UNCERTAINTY AND DO NOT SIGNIFY CURRENT OR FUTURE PROPERTY PERFORMANCE.