

### **Property Features**



35,713 SF building size



4.9 acres total site size



Ample car parking



Nearby amenities



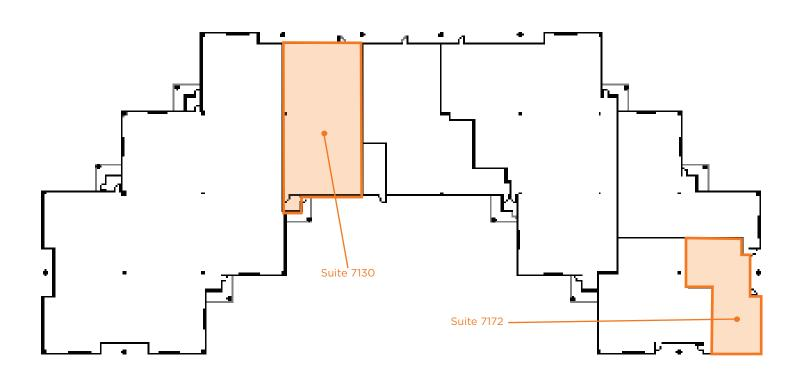
#### Current **Availabilities**

Suite 7130 - 3,311 SF

**VIRTUAL TOUR** 

Suite 7172 - 1,412 SF

## 7108-7176 WALDEMAR DRIVE SITE PLAN



### Current Availabilities

**Suite 7130** 

**Suite 7172** 

>>> 3,311 SF available

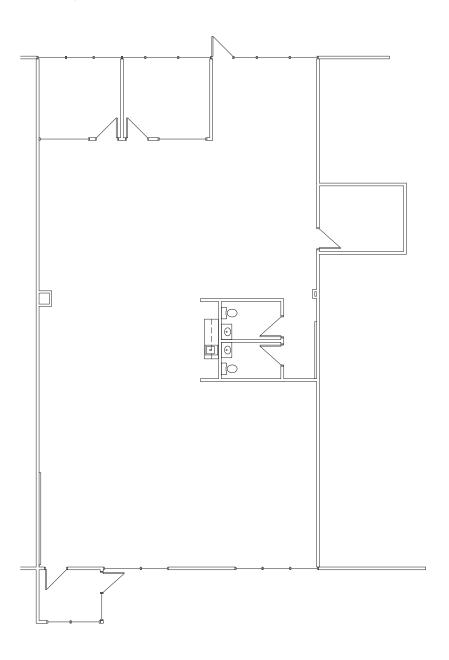
>>> 1,412 SF available

>>> 100% office

>>> 100% office

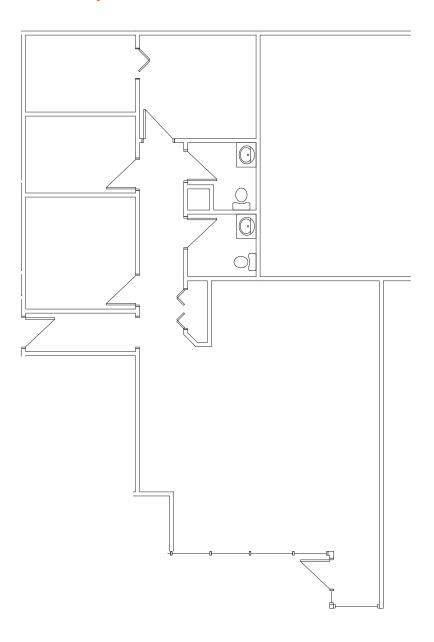
Owned By

# 7108-7176 WALDEMAR DRIVE SUITE 7130 - 3,311 SF

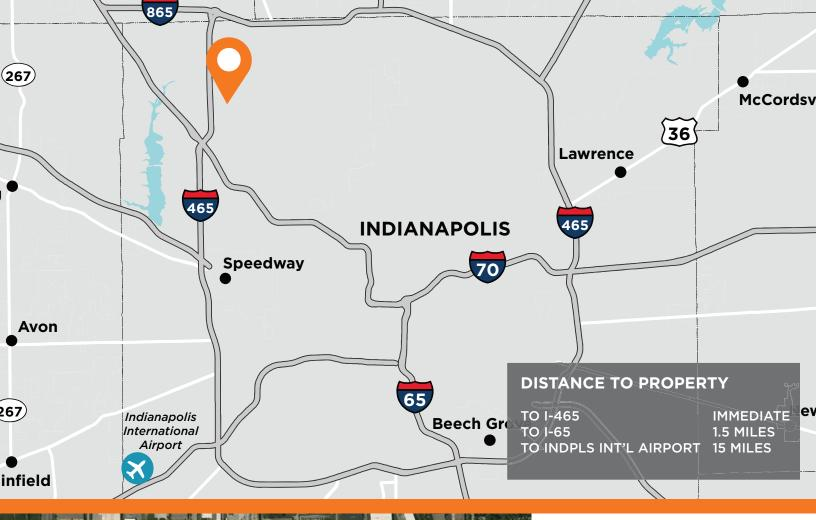


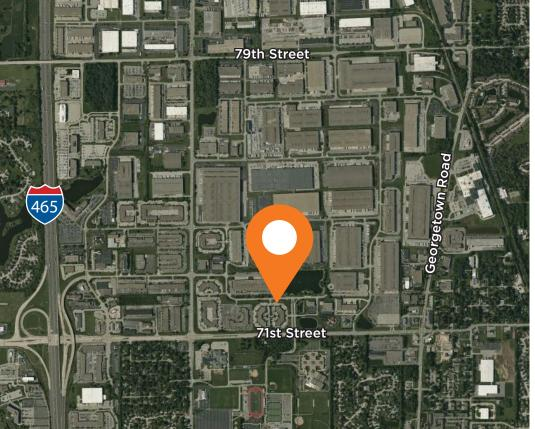
- 3,311 SF available
- >>> 100% office available
- >>> Move-in ready
- >>> Conference space
- Several private offices
- >>> Small kitchenette

## 7108-7176 WALDEMAR DRIVE SUITE 7172 - 1,412 SF



- >>> 1,412 SF available
- >>> 100% office available
- >>> Multiple private offices
- >>> Large cubicle area





#### Strategic Location

Park 100 provides direct access to central Indiana's highways. Conveniently located on I-465 and minutes from I-65 and Indianapolis International Airport

#### About **Us**

Mapletree is a leading global real estate developer, investor and manager headquartered in Singapore. Mapletree owns and manages more than 70 million square feet of logistics and industrial properties across 26 states with offices in New York, Chicago, Atlanta, Dallas and Los Angeles. www.mapletree.com.sg

Owned By



Ed Beehner Mapletree Investments



Leased By

Kevin Archer Senior Director **CUSHMAN &** +1 317 218 7217

Joshua Graham +1 317 639 0491

Jon R. Owens, SIOR Managing Director +1 317 639 0447