CUSHMAN & WAKEFIELD

FOR LEASE

1860 El Camino Real

Burlingame, California



OFFICE/MEDICAL SPACE FOR LEASE

Property Highlights

- Newly Updated Lobbies
- Near Samtrans, Caltrain, And Millbrae BART Station
- Right Off Millbrae Exit (2 Min. To SFO)
- Parking On-Site
- Across From Burlingame Plaza & Peninsula Medical Center

Spaces Available

Suite	RSF	Availability	Notes
Suite 315	±1,130 RSF	Avail Now	Plumbed for 3+ exams/Ops
Suite 400	±1,080 RSF	Avail Now	1 Private Office, Storage, Open Plan
Suite 420	±3,283 RSF	Avail 11/1/24	4 privates, Kitchen, Open Area with Great Windowline

©2024 Cushman & Wakefield. All rights reserved. The information contained in this communication is strictly confidential. This information has been obtained from sources believed to be reliable but has not been verified. NO WARRANTY OR REPRESENTATION, EXPRESS OR IMPLIED, IS MADE AS TO THE CONDITION OF THE PROPERTY (OR PROPERTIES) REFERENCED HEREIN OR AS TO THE ACCURACY OR COMPLETENESS OF THE INFORMATION CONTAINED HEREIN, AND SAME IS SUBMITTED SUBJECT TO ERRORS, OMISSIONS, CHANGE OF PRICE, RENTAL OR OTHER CONDITIONS, WITHORAWAL WITHOUT NOTICE, AND TO ANY SPECIAL LISTING CONDITIONS IMPOSED BY THE PROPERTY OWNER(S). ANY PROJECTIONS, OPINIONS OR ESTIMATES ARE SUBJECT TO UNCERTAINTY AND DO NOT SIGNIFY CURRENT OR FUTURE PROPERTY PERFORMANCE.



Karen Chin

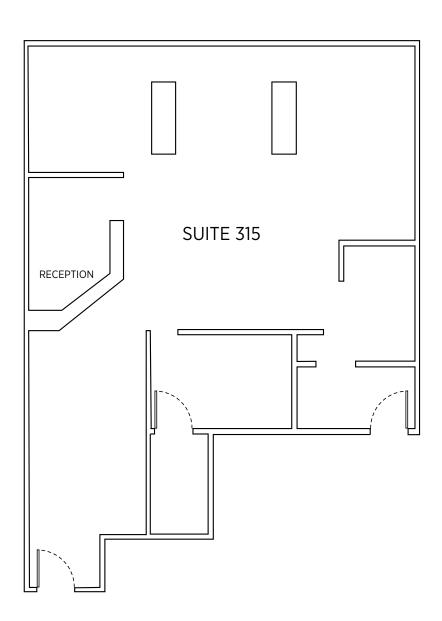
Director +1 650 401 2132 karen.chin@cushwake.com CA LIC #01036169

1350 Bayshore Hwy., Suite 900 Burlingame, CA main +1 650 347 3700 fax +1 650 347 4307 **cushmanwakefield.com**



FOR LEASE 1860 El Camino Real Burlingame, California

Floorplan Suite 315 | ±1,130 RSF



Karen Chin

Director +1 650 401 2132 karen.chin@cushwake.com CA LIC #01036169

1350 Bayshore Hwy., Suite 900 Burlingame, CA main +1 650 347 3700 fax +1 650 347 4307 **cushmanwakefield.com**

©2024 Cushman & Wakefield. All rights reserved. The information contained in this communication is strictly confidential. This information has been obtained from sources believed to be reliable but has not been verified. NO WARRANTY OR REPRESENTATION, EXPRESS OR IMPLIED, IS MADE AS TO THE CONDITION OF THE PROPERTY (OR PROPERTIES) REFERENCED HEREIN OR AS TO THE ACCURACY OR COMPLETENESS OF THE INFORMATION CONTAINED HEREIN, AND SAME IS SUBMITTED SUBJECT TO ERRORS, OMISSIONS, CHANGE OF PRICE, RENTAL OR OTHER CONDITIONS, WITHDRAWAL WITHOUT NOTICE, AND TO ANY SPECIAL LISTING CONDITIONS IMPOSED BY THE PROPERTY OWNER(S). ANY PROJECTIONS, OPINIONS OR ESTIMATES ARE SUBJECT TO UNCERTAINTY AND DO NOT SIGNIFY CURRENT OR FUTURE PROPERTY PERFORMANCE.



FOR LEASE 1860 El Camino Real Burlingame, California

Floorplan Suite 400 | ±1,080 RSF

SUITE 400

Karen Chin

Director +1 650 401 2132 karen.chin@cushwake.com CA LIC #01036169

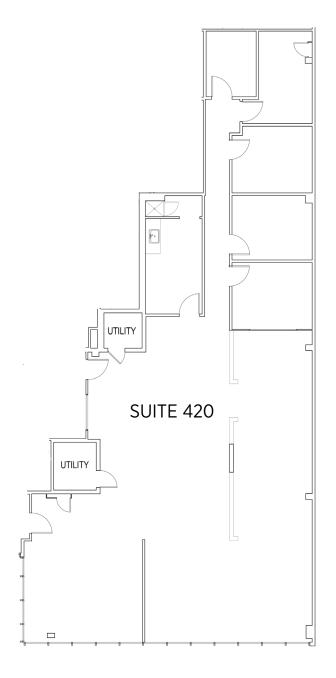
1350 Bayshore Hwy., Suite 900 Burlingame, CA main +1 650 347 3700 fax +1 650 347 4307 **cushmanwakefield.com**

©2024 Cushman & Wakefield. All rights reserved. The information contained in this communication is strictly confidential. This information has been obtained from sources believed to be reliable but has not been verified. NO WARRANTY OR REPRESENTATION, EXPRESS OR IMPLIED, IS MADE AS TO THE CONDITION OF THE PROPERTY (OR PROPERTIES) REFERENCED HEREIN OR AS TO THE ACCURACY OR COMPLETENESS OF THE INFORMATION CONTAINED HEREIN, AND SAME IS SUBMITTED SUBJECT TO ERRORS, OMISSIONS, CHANGE OF PRICE, RENTAL OR OTHER CONDITIONS, WITHDRAWAL WITHOUT NOTICE, AND TO ANY SPECIAL LISTING CONDITIONS IMPOSED BY THE PROPERTY OWNER(S). ANY PROJECTIONS, OF STIMATES ARE SUBJECT TO UNCERTAINTY AND DO NOT SIGNIFY CURRENT OR FUTURE PROPERTY PERFORMANCE.

CUSHMAN & WAKEFIELD

FOR LEASE 1860 El Camino Real Burlingame, California

Floorplan Suite 420 | ±3,283 RSF



©2024 Cushman & Wakefield. All rights reserved. The information contained in this communication is strictly confidential. This information has been obtained from sources believed to be reliable but has not been verified. NO WARRANTY OR REPRESENTATION, EXPRESS OR IMPLIED, IS MADE AS TO THE CONDITION OF THE PROPERTY (OR PROPERTIES) REFERENCED HEREIN OR AS TO THE ACCURACY OR COMPLETENESS OF THE INFORMATION CONTAINED HEREIN, AND SAME IS SUBMITTED SUBJECT TO ERRORS, OMISSIONS, CHANGE OF PRICE, RENTAL OR OTHER CONDITIONS, WITHDRAWAL WITHOUT NOTICE, AND TO ANY SPECIAL LISTING CONDITIONS IMPOSED BY THE PROPERTY OWNER(S). ANY PROJECTIONS, OPINIONS OR ESTIMATES ARE SUBJECT TO UNCERTAINTY AND DO NOT SIGNIFY CURRENT OR FUTURE PROPERTY PERFORMANCE.

Karen Chin

Director +1 650 401 2132 karen.chin@cushwake.com CA LIC #01036169


1350 Bayshore Hwy., Suite 900 Burlingame, CA main +1 650 347 3700 fax +1 650 347 4307 **cushmanwakefield.com**

CUSHMAN & WAKEFIELD

FOR LEASE

1860 El Camino Real

Burlingame, California



©2024 Cushman & Wakefield. All rights reserved. The information contained in this communication is strictly confidential. This information has been obtained from sources believed to be reliable but has not been verified. NO WARRANTY OR REPRESENTATION, EXPRESS OR IMPLIED, IS MADE AS TO THE CONDITION OF THE PROPERTY (OR PROPERTIES) REFERENCED HEREIN OR AS TO THE ACCURACY OR COMPLETENESS OF THE INFORMATION CONTAINED HEREIN, AND SAME IS SUBMITTED SUBJECT TO ERRORS, OMISSIONS, CHANGE OF PRICE, RENTAL OR OTHER CONDITIONS, WITHDRAWAL WITHOUT NOTICE, AND TO ANY SPECIAL LISTING CONDITIONS IMPORENTY OWNER(S). ANY PROJECTIONS, OPINIONS OR ESTIMATES ARE SUBJECT TO UNCERTAINTY AND DO NOT SIGNIFY CURRENT OR FUTURE PROPERTY PERFORMANCE.