CHELSEA COMMON

38 Merganser Drive West, Chestermere, AB

SIGNAGE

SIGNAGE

CHELSEA



SCHOL

SIGN

PROPERTY HIGHLIGHTS

Chelsea Place is a retail development located at the gateway of the community of Chelsea.

Just a short drive into the city, an even shorter drive to the lake and walking distance to all the amenities you need.

SIGNAG

SIGNA

SIGNAGE

Building 1 Unit 1 & 2 Unit 3 Unit 4

+/- 2,300 sf LEASED +/- 2,400 sf +/- 2,300 sf Under Offer

Building 2 Unit 1 +/- 2,800 sf C/L 2nd Floor +/- 10,000 sf LEASED Remaining units equal +/- 8,400 sf

Building 3

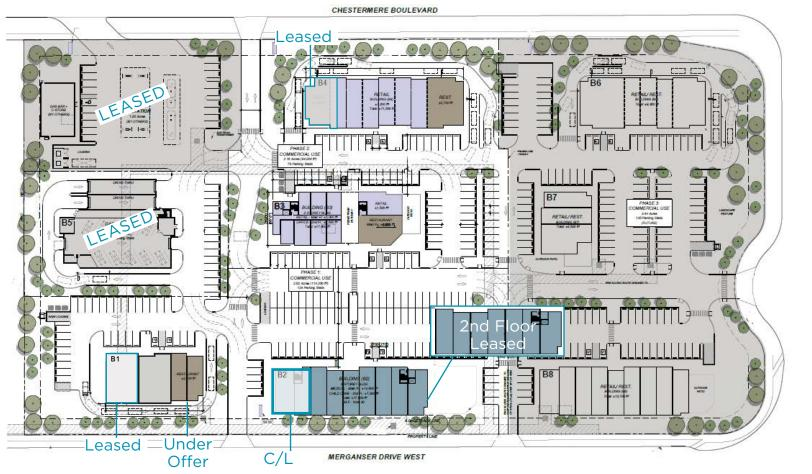
+/- 13,600 sf

Building 4 Unit 1 +/- 2,500 sf LEASED Remaining units equal +/- 8,400 sf

Building 5 +/- 2,400 sf LEASED

Building 6 +/- 10,000 sf Building 7 +/- 3,500 sf

SITE PLAN



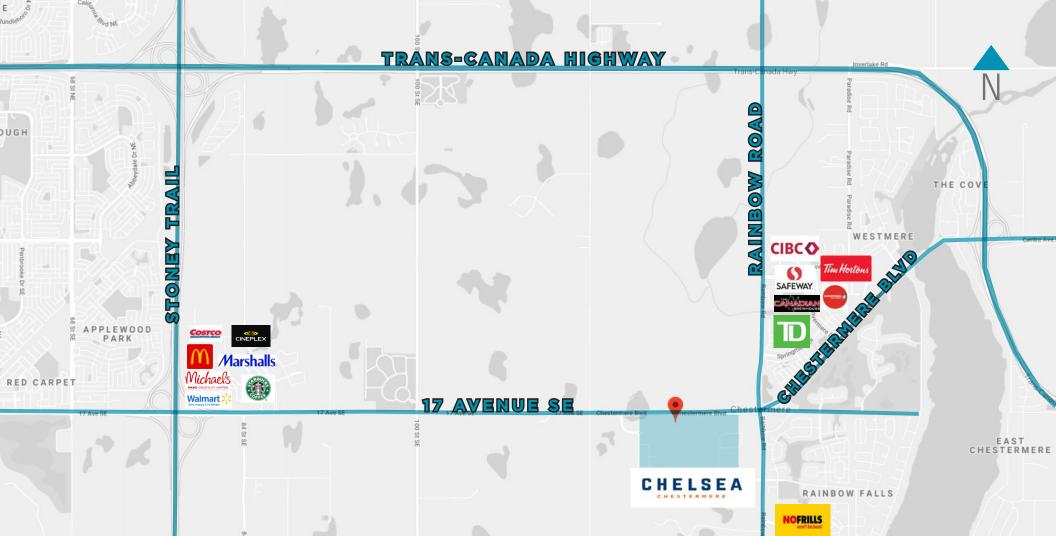
AVAILABLE SF:

Building 1 +/- 2,400 sf Building 2 +/- 8,400 sf Building 3 +/- 13,600 sf Building 4 +/- 8,400 sf Building 5 +/- 2,400 sf Building 6 +/- 10,000 sf Building 7 +/- 3,500 sf

ADDITIONAL PROPERTY INFO:

Ν

Net Rent	Market
Op Cost	\$12.00 psf (est 2024)
Occupancy	Summer 2024



WHAT'S NEARBY Chelsea is located on the west side of Chestermere which means it is only 25 minutes from downtown Calgary and 5 minutes away from the big box favourites at East Hills. To the east, you have all the great amenities of Chestermere including smaller businesses and the lake.

Chelsea is Chestermere's gateway, offering all-around convenience, year-round recreation opportunities and family-focused living. Chelsea residents can work in the big city, play at the lake and walk to the corner store—all on the same day.

Chelsea is a 316 acre community that will be home to over 5,400 residents.

You will be able to quickly and easily enjoy all your favourite activities.

Life is better when you live in the middle of everywhere.

SIGNAGE

GE SIGNAGE

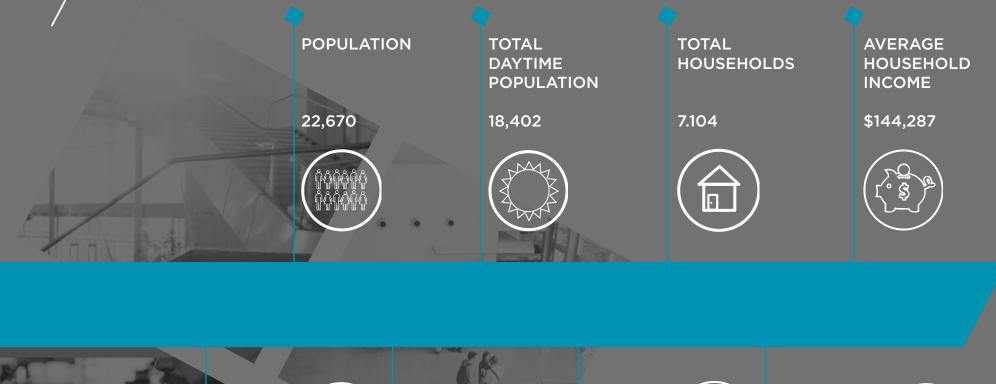
0140

SIGNAGE

SIGNAGE

DEMOGRAPHICS WITHIN 5 KM

Source: PiinPoint





CONTACT

CUSHMAN & WAKEFIELD ULC

250 6 Ave SW, Suite 2400 Calgary, AB T2P 3H7 cushmanwakefield.com

JONATHAN GHERON

Senior Associate Retail Sales & Leasing 403 261 1156 jonathan.gheron@cushwake.com





©2023 CUSHMAN & WAKEFIELD. ALL RIGHTS RESERVED. THE INFORMATION CONTAINED IN THIS COMMUNICATION IS STRICTLY CONFIDENTIAL. THIS INFORMATION HAS BEEN OBTAINED FROM SOURCES BELIEVED TO BE RELIABLE BUT HAS NOT BEEN VERIFIED. NO WARRANTY OR REPRESENTATION, EXPRESS OR IMPLIED, IS MADE AS TO THE CONDITION OF THE PROPERTY (OR PROPERTIES) REFERENCED HEREIN OR AS TO THE ACCURACY OR COMPLETENESS OF THE INFORMATION CONTAINED HEREIN, AND SAME IS SUBMITTED SUBJECT TO ERRORS, OMISSIONS, CHANGE OF PRICE, RENTAL OR OTHER CONDITIONS, WITHDRAWAL WITHOUT NOTICE, AND TO ANY SPECIAL LISTING CONDITIONS IMPOSED BY THE PROPERTY OWNER(S). ANY PROJECTIONS, OPINIONS OR ESTIMATES ARE SUBJECT TO UNCERTAINTY AND DO NOT SIGNIFY CURRENT OR FUTURE PROPERTY PERFORMANCE.

SIGNAG

