



Louisville, KY 40223

SUITES FROM 4,928 SF TO 7,964 SF AVAILABLE

# **PROPERTY FEATURES**

- Conveniently located in the North Hurstbourne Corridor within minutes from I-64, I-264 and I-265
- Located in a professional office campus
- Close proximity to dining, hotels, retail and services
- Includes courtyard area between 9900 and 9920 Corporate Campus Drive

# NODEAND Moorters To Compt Road To

#### **E.P. SCHERER**

Senior Director 502 589 5150 ext. 234 epscherer@commercialkentucky.com

#### **SAM GRAY**

Senior Associate 502 589 5150 ext. 240 samgray@commercialkentucky.com

333 E. Main Street, Suite 510 | Louisville, KY 40202 + 1 502 589 5150 www.commercialkentucky.com

©2024 Cushman & Wakefield. All rights reserved. The information contained in this communication is strictly confidential. This information has been obtained from sources believed to be reliable but has not been verified. No warranty or representation, express or implied, is made as to the condition of the property (or properties) referenced herein or as to the accuracy or completeness of the information contained herein, and same is submitted subject to errors, omissions, change of price, rental or other conditions, withdrawal without notice, and to any special listing conditions imposed by the property owner(s). Any projections, opinions or estimates are subject to uncertainty and do not signify current or future property performance.



Louisville, KY 40223

**SUITES FROM 4,928 SF TO 7,964 SF AVAILABLE** 



# **FLOOR PLAN**



**Suite 1500** 

# **E.P. SCHERER**

Senior Director 502 589 5150 ext. 234 epscherer@commercialkentucky.com

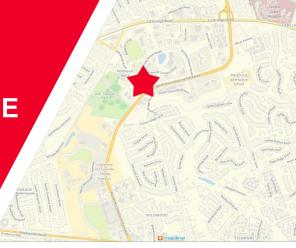
# **SAM GRAY**

Senior Associate 502 589 5150 ext. 240 samgray@commercialkentucky.com 333 E. Main Street, Suite 510, Louisville, KY 40202 Main +1 502 589 5150 www.commercialkentucky.com

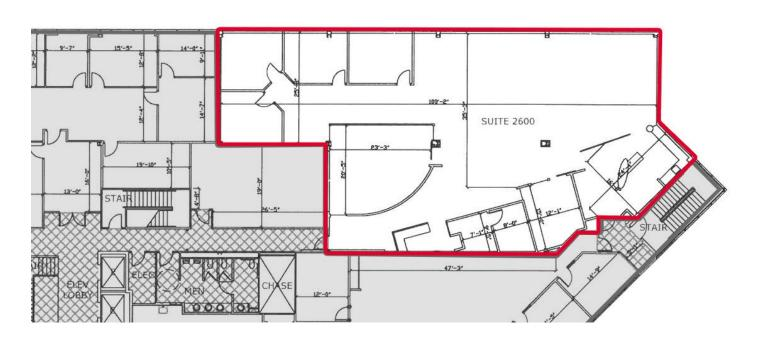


Louisville, KY 40223

**SUITES FROM 4,928 SF TO 7,964 SF AVAILABLE** 



# **FLOOR PLAN**



**Suite 2600** 

# **E.P. SCHERER**

Senior Director 502 589 5150 ext. 234 epscherer@commercialkentucky.com

# **SAM GRAY**

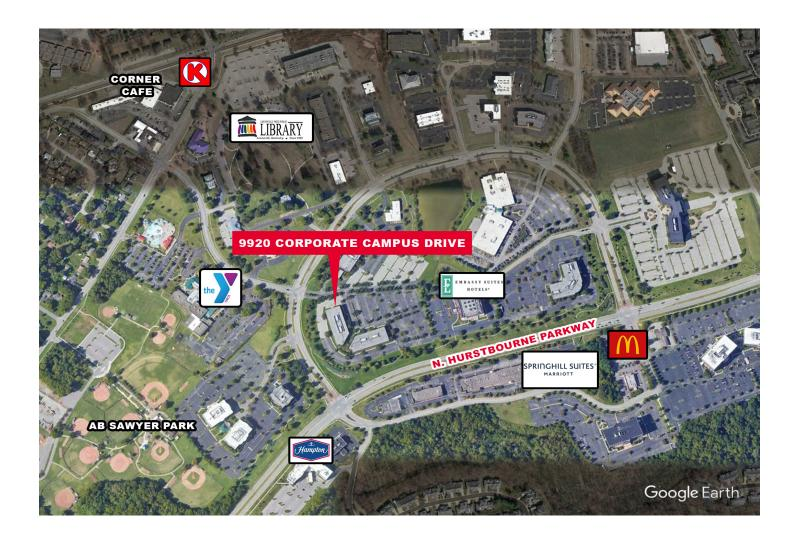
Senior Associate 502 589 5150 ext. 240 samgray@commercialkentucky.com 333 E. Main Street, Suite 510, Louisville, KY 40202 Main +1 502 589 5150 www.commercialkentucky.com



Louisville, KY 40223

**SUITES FROM 4,928 SF TO 7,964 SF AVAILABLE** 

# **AERIAL/LOCATION MAP**



# **E.P. SCHERER**

Senior Director 502 589 5150 ext. 234 epscherer@commercialkentucky.com

# **SAM GRAY**

Senior Associate 502 589 5150 ext. 240 samgray@commercialkentucky.com 333 E. Main Street, Suite 510, Louisville, KY 40202 Main +1 502 589 5150 www.commercialkentucky.com