

mconroy@theeconiccompany.com LIC #02046912

sswanson@theeconiccompany.com LIC #02075363

clark.steele@cushwake.com LIC #01995379



1413-1419 THE ALAMEDA

SAN JOSE, CA
Unique Full Building Opportunity


HIGHLIGHTS

- ±1,400 SF 1st Floor Retail
- ±1,710 SF 2nd Floor Office
- High Identity Location on The Alameda
- Private Parking Stalls
- Neighboring Peet's, Zona Rosa, Hop & Vine and Orange Theory
- Nearby Whole Food's Market
- Gateway to Downtown San Jose
- Minutes to Diridon Station Caltrain

TRAFFIC COUNTS

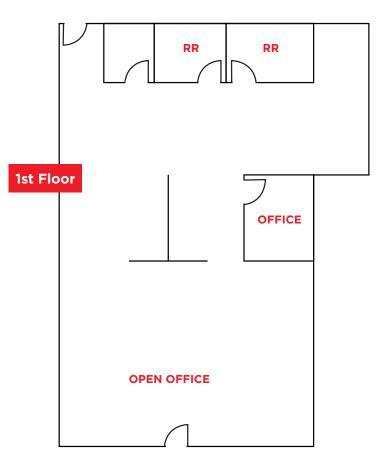
• The Alameda 37,700 ADT





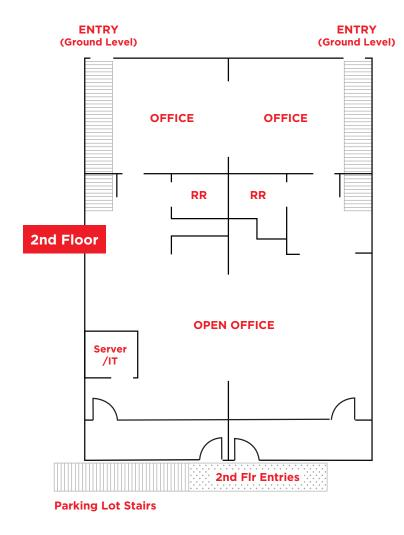


FLOOR PLANS



1415 THE ALAMEDA

• ±1,400 SF



1413 & 1419 THE ALAMEDA

• ±1,710 SF

DEMOGRAPHICS

	ONE MILE	THREE MILES	FIVE MILES
POPULATION	25,626	231,069	666,284
AVG. HH INCOME	\$159,058	\$140,504	\$144,244
TOTAL HOUSEHOLDS	10,418	87,127	230,080
DAYTIME POPULATION	30,209	265,673	711,896

NEARBY RETAIL



1413-1419 THE ALAMEDA

SAN JOSE, CA

MIKE CONROY +1 408 400 7061 mconroy@theeconiccompany.com LIC #02046912 SHELBY SWANSON +1 408 400 3879 sswanson@theeconiccompany.com LIC #02075363 +1 408 436 3653 clark.steele@cushwake.com LIC #01995379

igorplus the **econlc** company $^\circ$



©2024 Cushman & Wakefield. All rights reserved. The information contained in this communication is strictly confidential. This information has been obtained from sources believed to be reliable but has not been verified. NO WARRANTY OR REPRESENTATION, EXPRESS OR IMPLIED, IS MADE AS TO THE CONDITION OF THE PROPERTY (OR PROPERTIES) REFERENCED HEREIN OR AS TO THE ACCURACY OR COMPLETENESS OF THE INFORMATION CONTAINED HEREIN, AND SAME IS SUBMITTED SUBJECT TO ERRORS, OMISSIONS, CHANGE OF PRICE, RENTAL OR OTHER CONDITIONS, WITHDRAWAL WITHOUT NOTICE, AND TO ANY SPECIAL LISTING CONDITIONS IMPOSED BY THE PROPERTY OWNER(S). ANY PROJECTIONS, OPINIONS OR ESTIMATES ARE SUBJECT TO UNCERTAINTY AND DO NOT SIGNIFY CURRENT OR FUTURE