



SOUTHWEST CORNER OF WEST 42ND STREET & NINTH AVENUE

GROUND FLOOR | PROPOSED DIVISIONS

GROUND FLOOR 1,402 SF CEILING HEIGHTS 23' FRONTAGE ON NINTH AVE 19'

RETAIL SPACE B GROUND FLOOR 1,614 SF CEILING HEIGHTS 23' FRONTAGE ON W42ND ST 29' DEDICATED ELEVATOR TO SECOND FLOOR SPACE

SECOND FLOOR 11,022 SF CEILING HEIGHTS 30'

RETAIL SPACE C GROUND FLOOR 3,088 SF CEILING HEIGHTS 23' FRONTAGE ON W42ND ST 12' DIRECT ACCESS TO HOTEL LOBBY VIA DEDICATED ELEVATORS

THIRD FLOOR OCCUPIED BY SERAFINA IN THE SKY

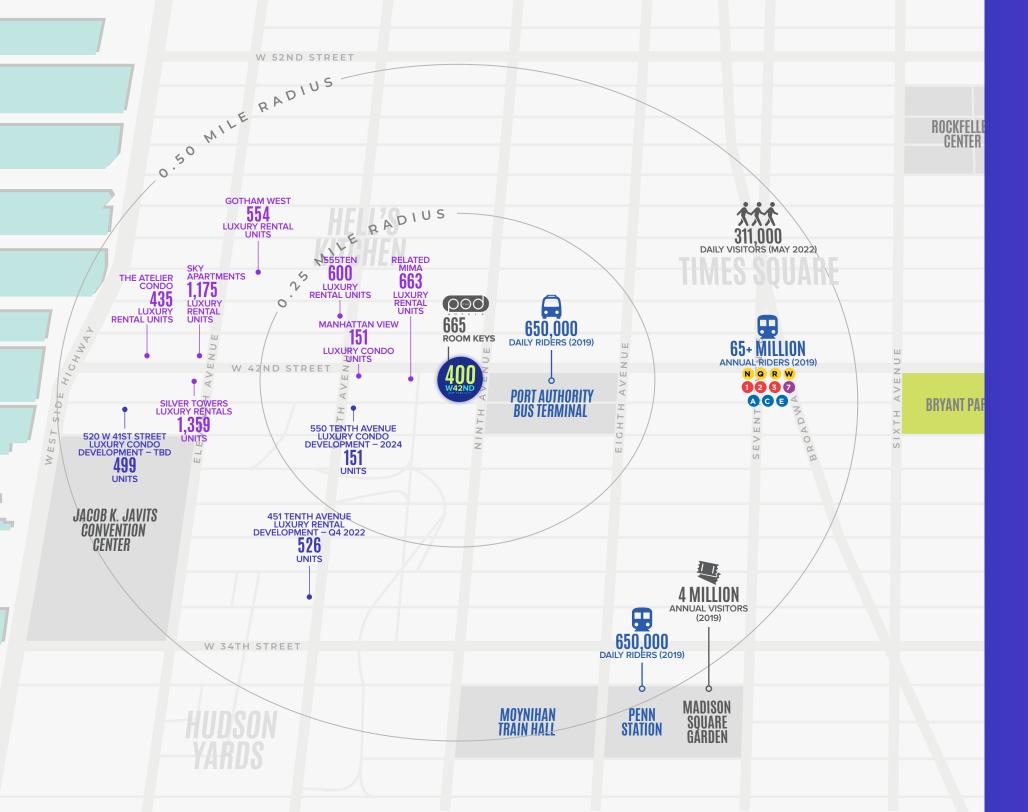
VENTING POSSIBLE

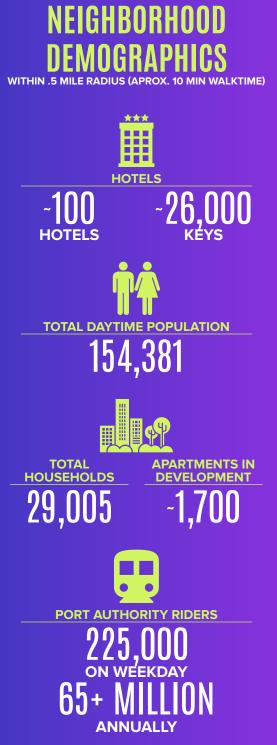
LOADING DOCK ON 41ST STREET AVAILABLE FOR USE BY TENANTS

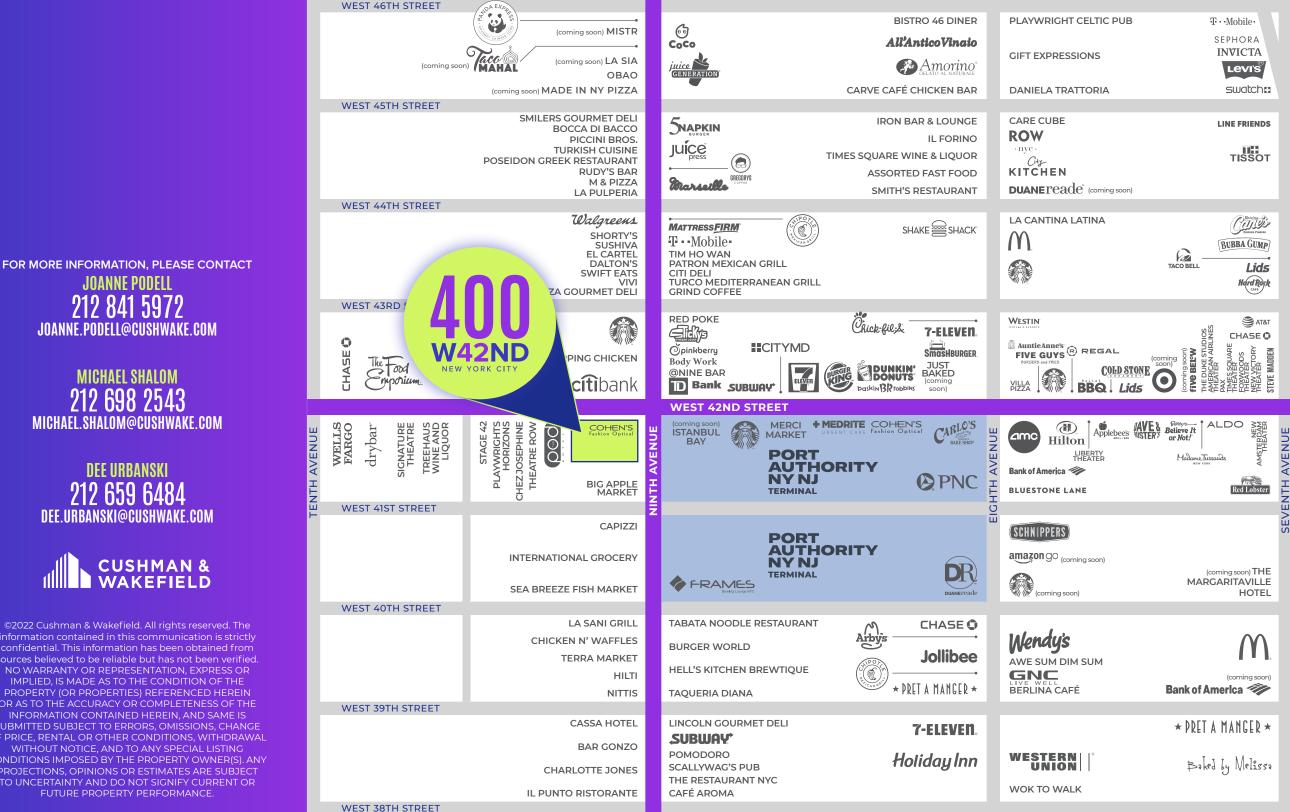


SECOND FLOOR









JOANNE PODELL 212 841 5972 JOANNE.PODELL@CUSHWAKE.COM

MICHAEL SHALOM 212 698 2543 MICHAEL.SHALOM@CUSHWAKE.COM

DEE URBANSKI 212 659 6484 DEE.URBANSKI@CUSHWAKE.COM



©2022 Cushman & Wakefield. All rights reserved. The information contained in this communication is strictly confidential This information has been obtained from sources believed to be reliable but has not been verified NO WARRANTY OR REPRESENTATION, EXPRESS OR IMPLIED, IS MADE AS TO THE CONDITION OF THE **PROPERTY (OR PROPERTIES) REFERENCED HEREIN** OR AS TO THE ACCURACY OR COMPLETENESS OF THE INFORMATION CONTAINED HEREIN, AND SAME IS SUBMITTED SUBJECT TO ERRORS, OMISSIONS, CHANGE OF PRICE, RENTAL OR OTHER CONDITIONS, WITHDRAWAL WITHOUT NOTICE, AND TO ANY SPECIAL LISTING CONDITIONS IMPOSED BY THE PROPERTY OWNER(S). ANY PROJECTIONS, OPINIONS OR ESTIMATES ARE SUBJECT TO UNCERTAINTY AND DO NOT SIGNIFY CURRENT OR FUTURE PROPERTY PERFORMANCE.