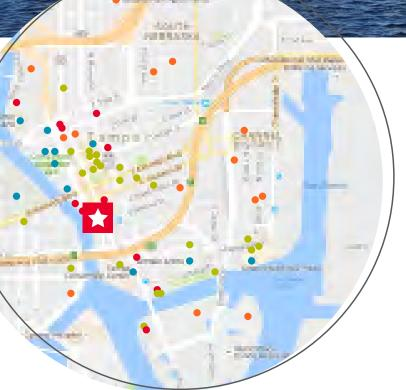




Tampa's Premier Class A Building in Downtown



- Food / Beverages
- Hotels / Lodging
- Arts / Entertainment
- Residential

Downtown Tampa offers an inspiring culture of museums, diverse cuisines and memorable dining experiences, world-class arts venues, lush city parks, and waterfront public spaces including our amazing Riverwalk. With an array of outdoor activities and frequent community events occurring throughout the year, Downtown Tampa has quickly become the hottest place to live and work in the southeast!

Companies are attracted to downtown
Tampa as a result of its impressive
urban setting, which inspires
business excellence and drives
success. Tampa itself is a magnet for
the young and educated. According to
U.S. Census data, Hillsborough County's
millennial population is growing 13
percent faster than the nation as a
whole, which is no surprise because
of Tampa's ideal location, high quality
of life and reasonable cost of living.
Downtown Tampa is the ideal

location for any business.

BUILDING FEATURES

- Efficient 22,000 SF Floors with
 12 Corner Offices per Floor
- 24/7 Security with After Hours Card Access
- BOMA Building of the Year Award Winner
- BOMA 360 Performance Building
- LEED-EB Gold Certification
- ENERGY STAR Building

ON-SITE AMENITIES

- Concierge
- New Conference Rooms and Tenant Amenity Center
- Enclosed Garage for Tenant & Visitor Parking
- Newly Renovated Fitness Center
- Regions Bank Branch and ATM
- Sundry Shop
- Auto Detail Center
- Dry Cleaner
- EV Charging Stations













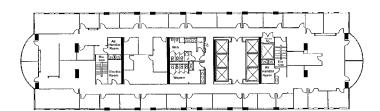
SPACE AVAILABILITY: 1,987 - 31,112 RSF

- Suite 1800 | 13,987 SF Elevator lobby entrance & water views. Available 12/1/2021
- Suite 1840 | 3,324 SF 6 offices & conference room.
- Suite 1950 | 5,186 SF Elevator lobby entrance, flexible open space with offices, conference & breakroom.
- Suite 1965 | 2,233 SF 4 corner offices, water & city views.
- Suite 2330 | 1,987 SF Flexible open floor plan.
- Suite 2460 | 2,020 SF 4 private offices + conference room & kitchen.
- Suite 2650 | 15,246 SF Elevator lobby entrance, water & city views, furniture included. Available 1/1/2022
- Suite 2950 | 8,073 SF Elevator lobby entrance, water & city views, furniture included.

Efficient 22,000 SF Floors with 12 Corner Offices per Floor

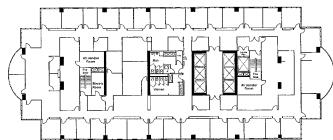
FLOOR PLANS

SUITE 4000

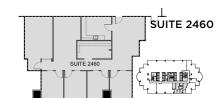


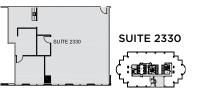


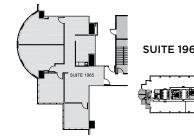
SUITE 3800





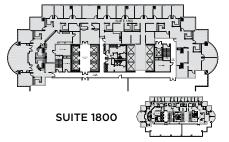














100 North Tampa Tampa's Premier Downtown Address

For leasing information:

Philip Dinkins +1 813 221 7188 philip.dinkins@cushwake.com

100 North Tampa Street, Tampa, Florida 33602 100nt.com / cushmanwakefield.com



©2019 Cushman & Wakefield. All rights reserved. The information contained in this communication is strictly confidential. This information has been obtained from sources believed to be reliable but has not been verified. NO WARRANTY OR REPRESENTATION, EXPRESS OR IMPLIED, IS MADE AS TO THE CONDITION OF THE PROPERTY (OR PROPERTIES) REFERENCED HEREIN OR AS TO THE ACCURACY OR COMPLETENESS OF THE INFORMATION CONTAINED HEREIN, AND SAME IS SUBMITTED SUBJECT TO ERRORS, OMISSIONS, CHANGE OF PRICE, RENTAL OR OTHER CONDITIONS, WITHDRAWAL WITHOUT NOTICE, AND TO ANY SPECIAL LISTING CONDITIONS IMPOSED BY THE PROPERTY OWNER(S). ANY PROJECTIONS, OPINIONS OR ESTIMATES ARE SUBJECT TO UNCERTAINTY AND DO NOT SIGNIFY CURRENT OR FUTURE PROPERTY PERFORMANCE.