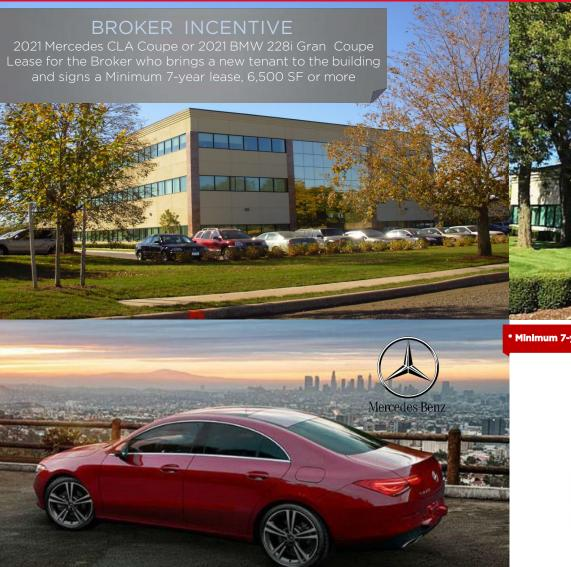


## **40 MARCUS DRIVE**

MELVILLE, NEW YORK





\* Minimum 7-year lease, 6,500 SF or more, 2-year Mercedes CLA Coupe or BMW 228i Gran Coupe





For more information, please contact:

#### ROBERT KUPPERSMITH

+1 631.425.1220

Robert.Kuppersmith@cushwake.com

#### **CONNOR SULLIVAN**

631 425 1235

Connor.Sullivan@cushwake.com

#### CUSHMAN & WAKEFIELD OF LONG ISLAND, INC.

175 Broadhollow Road, Suite 235 Melville, NY 11747 www.cushmanwakefield.com

Cushman & Wakefield Copyright 2022. NO WARRANTY OR REPRESENTATION, EXPRESS OR IMPLIED, IS MADE TO THE ACCURACY OR COMPLETENESS OF THE INFORMATION CONTAINED HEREIN, AND SAME IS SUBMITTED SUBJECT TO ERRORS, OMISSIONS, CHANGE OF PRICE, RENTAL OR OTHER CONDITIONS, WITHDRAWAL WITHOUT NOTICE, AND TO ANY SPECIAL LISTING CONDITIONS IMPOSED BY THE PROPERTY OWNER(S). AS APPLICABLE, WE MAKE NO REPRESENTATION AS TO THE CONDITION OF THE PROPERTY (OR PROPERTIES) IN QUESTION.



## **40 MARCUS DRIVE**

MELVILLE. NEW YORK

# **Space Availability**

1st Floor: Suite \*100

+1.600 SF ± 3.300 SF

Suite \*101

± 6.240 SF

Suite \*103

± 2.950 SF

\*(Can be Combined to  $\pm 13,640$  SF)

2nd Floor: Suite 200

+ 2.838 SF

Possession:

**Immediate** 

Asking Rent:

\$24.95 PSF

### **Space Features**

Amenities:

Private entrance, tenant-controlled energy

Management system, abundant windows throughout.

Fully furnished offices and cubicles. Data and

telephone wired.

### **Building Highlights**

Parking:

4:1,000 | Covered Parking

Aggressive rent, excellent layout, conveniently located close to the Farmingdale and Pinelawn LIRR Stations, monument signage available, state of the art air conditioning and heating system



For more information, please contact:

ROBERT KUPPERSMITH

+1 631.425.1220

Robert.Kuppersmith@cushwake.com

**CONNOR SULLIVAN** 

631 425 1235

Connor.Sullivan@cushwake.com

CUSHMAN & WAKEFIELD OF LONG ISLAND, INC.

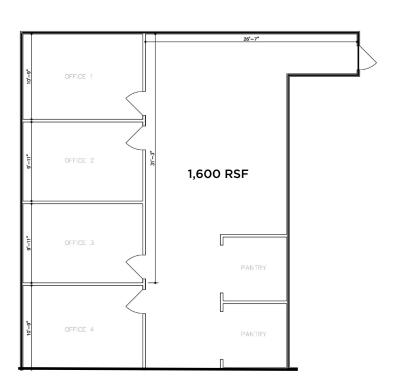
175 Broadhollow Road, Suite 235 Melville, NY 11747

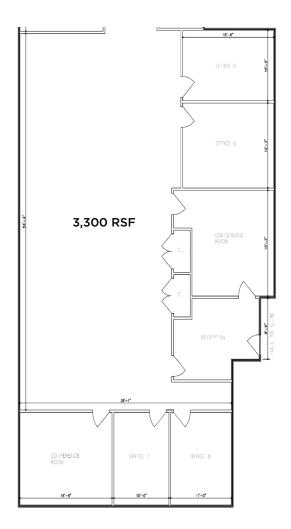
www.cushmanwakefield.com

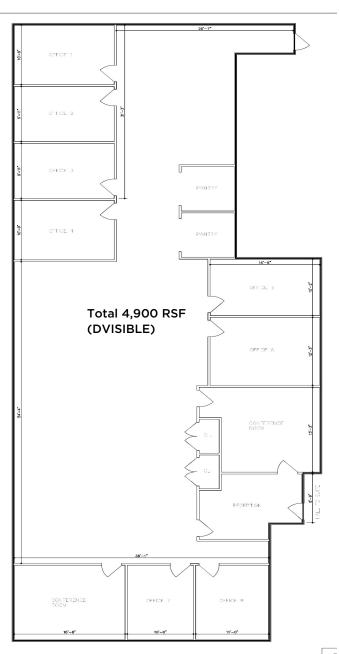
# **40 MARCUS DRIVE**

MELVILLE, NEW YORK

1st Floor Plan- Suite 100 ± 4,900 SF (Divisible)







# **40 MARCUS DRIVE**

MELVILLE, NEW YORK

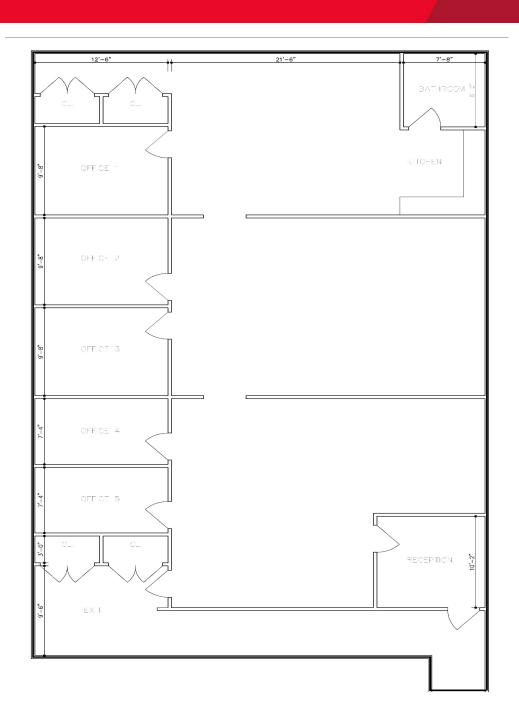
1st Floor Plan- Suite 101 ±6,240 SF



# **40 MARCUS DRIVE**

MELVILLE, NEW YORK

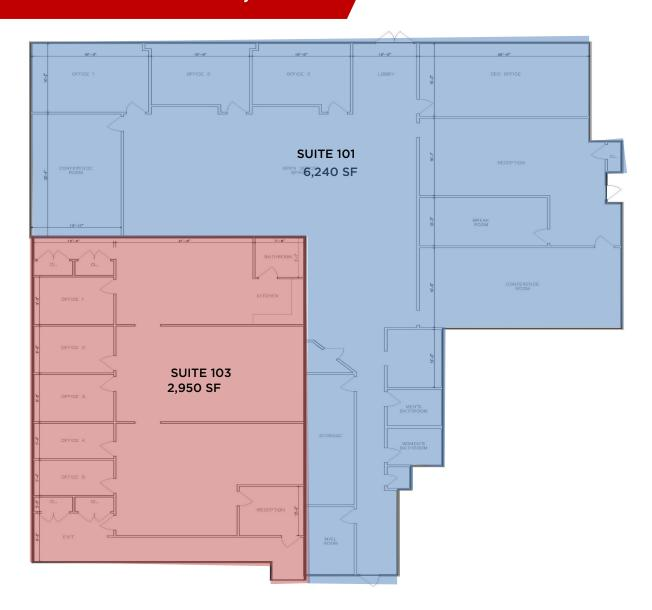
1st Floor Plan- Suite 103 ± 2,950 SF

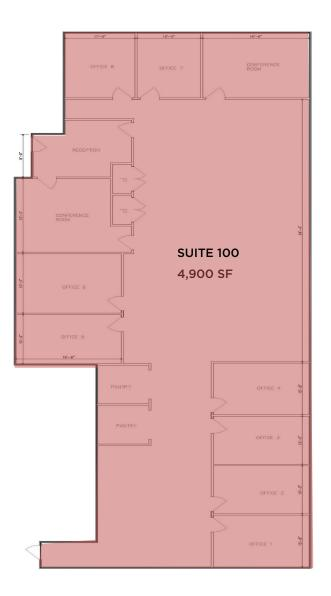


# **40 MARCUS DRIVE**

MELVILLE, NEW YORK

1st Floor Plan- Suite 100,101 & 103 Can Be Combined to 13,640 SF



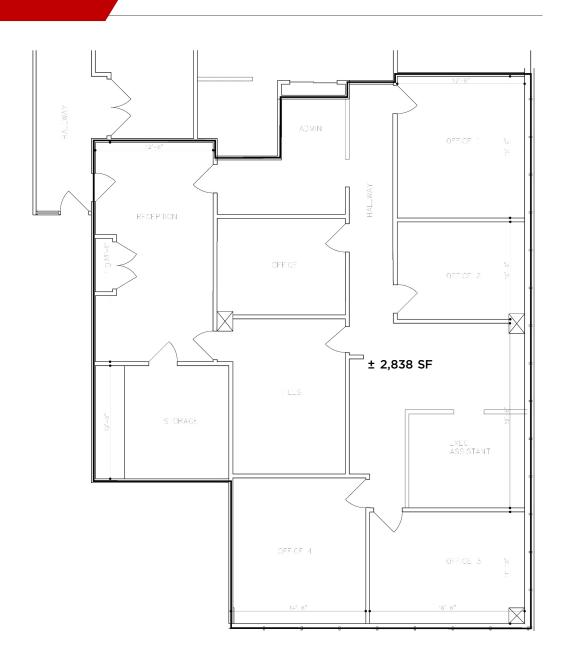


# **40 MARCUS DRIVE**

MELVILLE, NEW YORK

2nd Floor Plan Suite 200

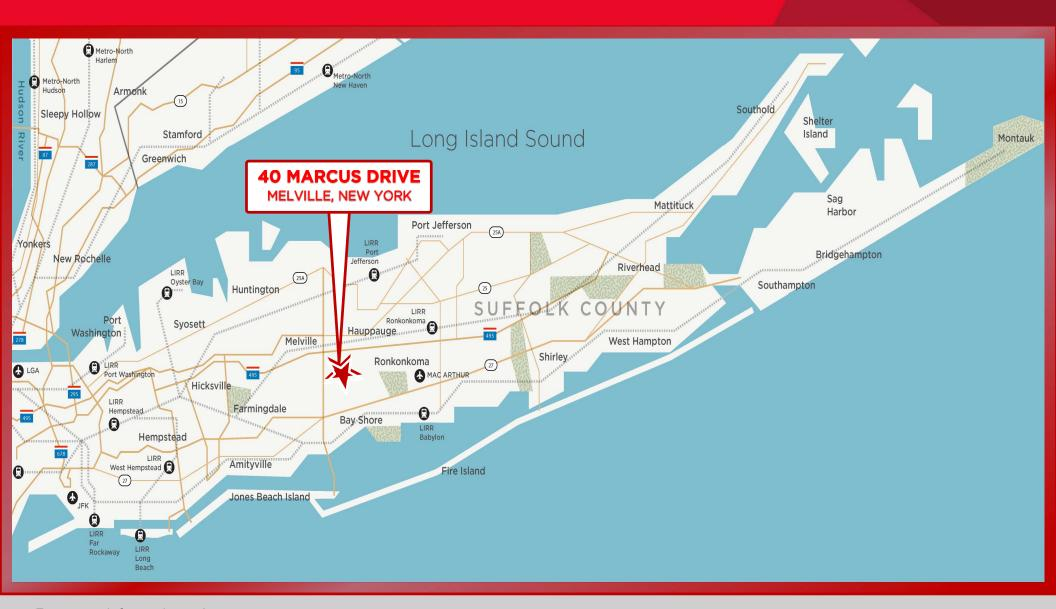
± 2,838 SF





## **40 MARCUS DRIVE**

MELVILLE, NEW YORK



For more information, please contact:

#### ROBERT KUPPERSMITH

+1 631.425.1220

Robert.Kuppersmith@cushwake.com

#### **CONNOR SULLIVAN**

631 425 1235

Connor.Sullivan@cushwake.com

#### CUSHMAN & WAKEFIELD OF LONG ISLAND, INC.

175 Broadhollow Road, Suite 235 Melville, NY 11747 www.cushmanwakefield.com

Cushman & Wakefield Copyright 2022. NO WARRANTY OR REPRESENTATION, EXPRESS OR IMPLIED, IS MADE TO THE ACCURACY OR COMPLETENESS OF THE INFORMATION CONTAINED HEREIN, AND SAME IS SUBMITTED SUBJECT TO ERRORS, OMISSIONS, CHANGE OF PRICE, RENTAL OR OTHER CONDITIONS, WITHDRAWAL WITHOUT NOTICE, AND TO ANY SPECIAL LISTING CONDITIONS IMPOSED BY THE PROPERTY OWNER(S). AS APPLICABLE, WE MAKE NO REPRESENTATION AS TO THE CONDITION OF THE PROPERTY (OR PROPERTIES) IN QUESTION.