

### AVAILABLE FOR SUBLEASE

## TOWNE RIDGE

75 WEST TOWNE RIDGE PARKWAY SANDY, UTAH

#### **HEADQUARTERS OPPORTUNITY**

#### 128,086 SF TOTAL

- Demisable down to 24,911 RSF
- 1st floor 25,100 RSF
- 2nd floor 26,002 RSF
- 3rd floor 26,031 RSF
- 4th floor 26,042 RSF
- 5th floor 24,911 RSF


#### **TERM**

Sublease term will end February 28, 2027

## AMENITIES TURNKEY OFFICE SPACE:

- Fully Equipped with Furnishings, Cabling, and Advanced AV System.
- Five Floors of Interconnected Stairwell
- Convenient access to TRAX Light Rail, Rio Tinto Stadium, Mountain America Exposition Center, and Jordan Commons
- Large Fitness Facility and Clinic
- Rooftop Solar Panels
- Structured Parking with EV Chargers
- 5/1,000 RSF Parking Ratio
- Beautiful Grand Lobby
- Outdoor Patio
- Furniture Available

SUBLEASE RATE - \$25.00 PSF/FS

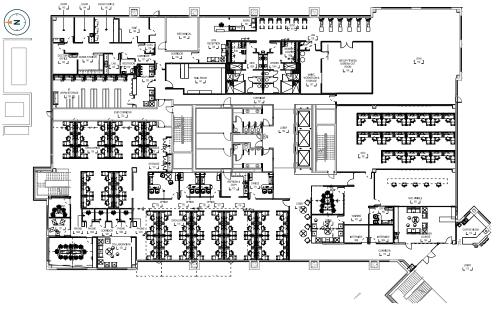




AVAILABLE FOR SUBLEASE

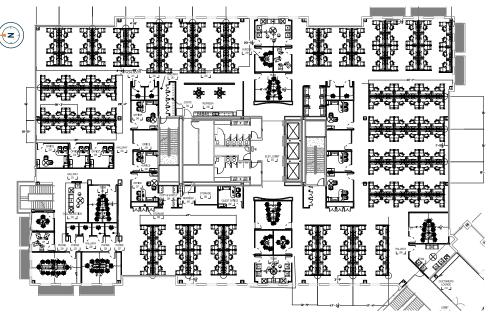
## TOWNE RIDGE

75 WEST TOWNE RIDGE PARKWAY SANDY, UTAH



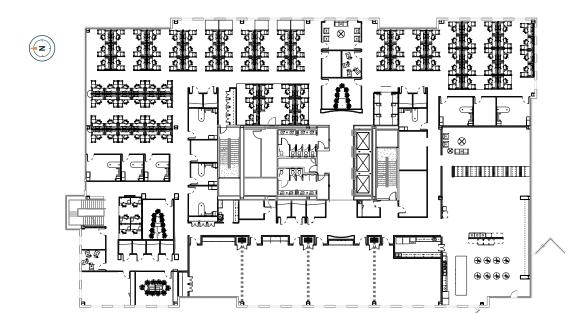
#### 1ST FLOOR

• 25,100 SF



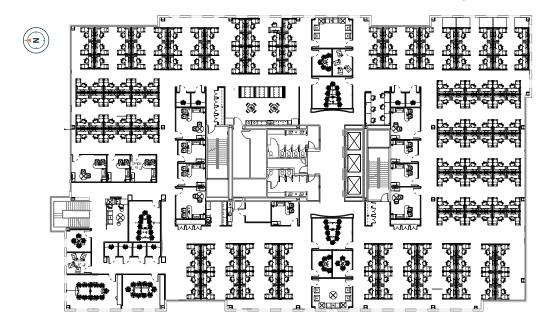
#### 2ND FLOOR

• 26,002 SF



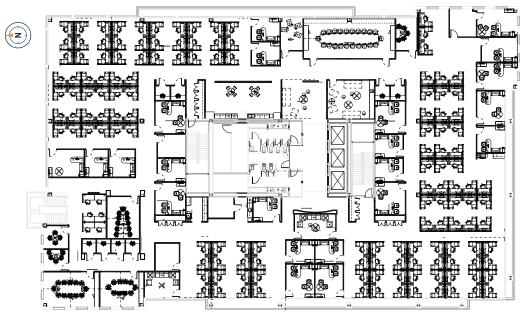
#### **3RD FLOOR**

26,031 SF



#### 4TH FLOOR

• 26,042



#### **5TH FLOOR**

• 24,911





### AVAILABLE FOR SUBLEASE

# TOWNE RIDGE



FOR ADDITIONAL INFORMATION, CONTACT:

#### Dana Baird, ccim

Executive Managing Director +1 801 303 5526 dana.baird@cushwake.com

#### **Mike Richmond**

Executive Managing Director +1 801 303 5434 mike.richmond@cushwake.com



170 South Main Street Suite 1600 Salt Lake City, UT +1 801 322 2000 **cushmanwakefield.com**