

FOR LEASE

Lone Palm Industrial Park

Lone Palm Avenue + N Emerald Avenue | Modesto, CA 95351

©2024 Cushman & Wakefield. All rights reserved. The information contained in this communication is strictly confidential. This information has been obtained from sources believed to be reliable but has not been verified. NO WARRANTY OR REPRESENTATION, EXPRESS OR IMPLIED, IS MADE AS TO THE CONDITION OF THE PROPERTY (OR PROPERTIES) REFERENCED HEREIN OR AS TO THE ACCURACY OR COMPLETENESS OF THE INFORMATION CONTAINED HEREIN, AND SAME IS SUBMITTED SUBJECT TO ERRORS, OMISSIONS, CHANGE OF PRICE, RENTAL OR OTHER CONDITIONS, WITHDRAWAL WITHOUT NOTICE, AND TO ANY SPECIAL LISTING CONDITIONS IMPOSED BY THE PROPERTY OWNER(S). ANY PROJECTIONS, OPINIONS OR ESTIMATES ARE SUBJECT TO UNCERTAINTY AND DO NOT SIGNIFY CURRENT OR FUTURE PROPERTY PERFORMANCE.

STEVE DUNN
Senior Director
+1 209 992 0953
steve.dunn@cushwake.com
CA Lic #01410812



Property Features:

FOR LEASE | Freeway-Visible Warehouse Spaces

1325 - 1511 - 1413 LONE PALM AVENUE | MODESTO, CA



1325 Lone Palm Avenue - Unit D-F

Availability:	Available Now
Lease Price:	\$2,400/mo Modified Gross
Available Units:	 Unit D-F: ±2,264 SF; Open Space w/no walls May be able to be demised to Units that are ±750 SF with (1) Grade Level Door each
Clear Height:	±12' - 14'
GL Doors:	Three (3) GL Doors (10' x 12')
Power:	110 Volts (potential for 220v)
	Common area restroomChain link entry gate

Electricity, water, sewer included

• No outdoor storage without written approval

No garbage service provided

by Landlord







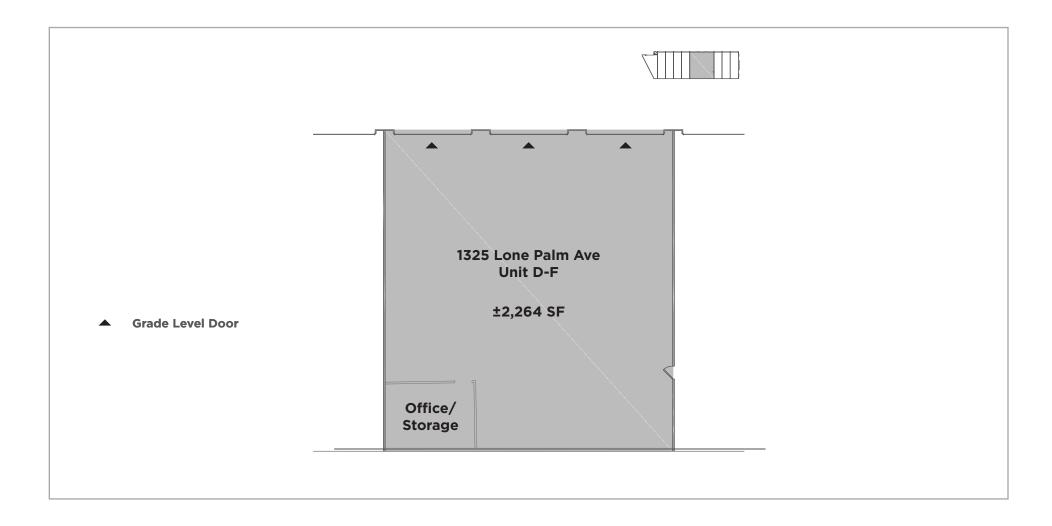


FOR LEASE | Freeway-Visible Warehouse Spaces

CUSHMAN & WAKEFIELD

1325 - 1511 - 1413 LONE PALM AVENUE | MODESTO, CA

1325 Lone Palm Avenue - Unit D-F Floor Plan



LONE PALM INDUSTRIAL PARK

FOR LEASE | Freeway-Visible Warehouse Spaces

1325 - 1511 - 1413 LONE PALM AVENUE | MODESTO, CA




1511 Lone Palm Avenue - Unit C


Lease Price:	\$1,695/mo Modified Gross
Available SF:	±1,485 SF
Space Dimension:	29' W x 50' L
Clear Height:	±15' (Minimum)
GL Doors:	One (1) GL Door Per Unit; 10' x 12'
Power:	110 Volts

- Common Restroom
- Insulated Ceilings, Skylights, Warehouse Lighting

Property Features: •

- Secured Gate
- · Includes electricity, water, sewer
- No outdoor storage without approval by Landlord





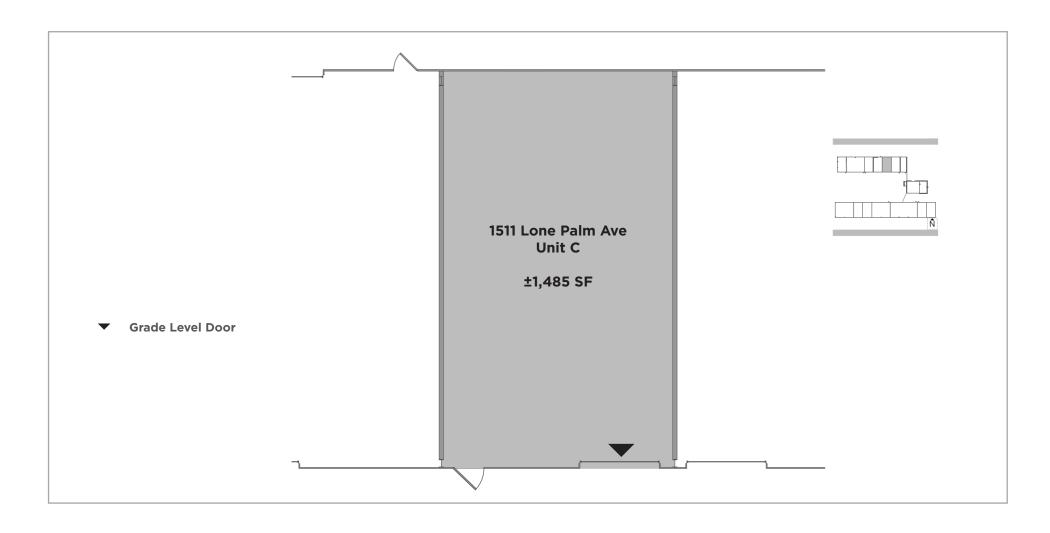


FOR LEASE | Freeway-Visible Warehouse Spaces



1325 - 1511 - 1413 LONE PALM AVENUE | MODESTO, CA

1511 Lone Palm Avenue - Unit C Floor Plan



LONE PALM INDUSTRIAL PARK

FOR LEASE | Freeway-Visible Warehouse Spaces

1325 - 1511 - 1413 LONE PALM AVENUE | MODESTO, CA



1413 Lone Palm Avenue - Unit F

Availability:	Available April 1, 2024
Lease Price:	\$1,595/mo Modified Gross
Available Units:	±1,517 SF Warehouse
Space Dimension:	±41' Wide x ±37' Deep
GL Doors:	(1) GL Roll Up Door

- · With small office
- Common Restroom
- Fenced and Gated Entry
- Property Features: •
- Electricity, water, sewer included
 - No garbage service provided
 - No outdoor storage without written approval by Landlord







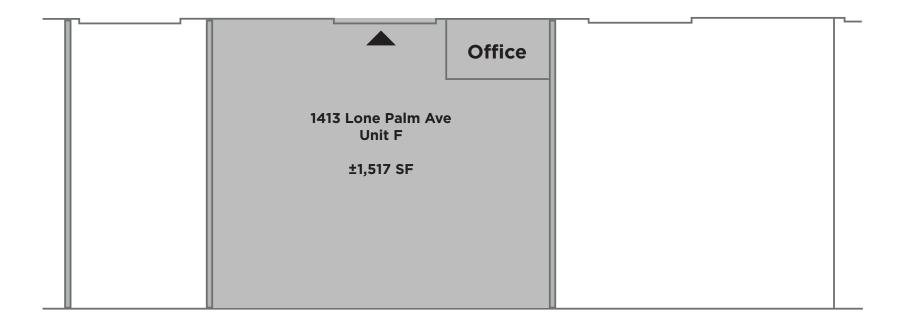


FOR LEASE | Freeway-Visible Warehouse Spaces

CUSHMAN & WAKEFIELD

1325 - 1511 - 1413 LONE PALM AVENUE | MODESTO, CA

1413 Lone Palm Avenue - Unit F Floor Plan



Grade Level Roll Up Door

