A CUSHMAN & WAKEFIELD LONG ISLAND INDUSTRIAL ADVISORY TEAM LEASING OPPORTUNITY

## 145 CANDLEWOOD ROAD

BAY SHORE, NEW YORK

313,246 SF WAREHOUSE | DIVISIBLE TO 60,000 SF+| 40' CLEAR

CLASS A SPECS AT A DISCOUNT TO NEW CONSTRUCTION

AVAILABLE IMMEDIATELY | NEW OWNERSHIP | CAPITAL IMPROVEMENTS UNDERWAY







BUILDING SF	313,246 SF Total	
ACERAGE	13.80 Acres	
OFFICE SF	Built To Suit	
GROUND FLOOR SF	240,750 SF	
CLEAR HEIGHT	40'	
MEZZANINE SF	72,496 SF	
CLEAR HIEGHT	20' Below Mezz   16' Above Mezz	
LOADING DOCKS	24 Dock High Doors	
DRIVE INS	4 Drive-Ins	
POWER	4,000 Amps	
PARKING	109 Car Stalls (Existing) - Expandable to 316	
SPRINKLERS	ESFR	
LIGHTING	LED	
ELEVATOR CAPACITY	Three (3) 2,000 LB Material Lifts	

CAPITAL IMPROVEMENTS	•	Upgraded Dock Packages Improved Truck Courts New Exterior & Interior Paint Fresh Asphalt for Parking Lot Upgraded 4,000 Amp Service New Landscaping New Signage New Sidewalks & Ramping
----------------------	---	---

REAL ESTATE TAXES	\$362,167 Per Annum (\$1.16 PSF)
LEASE PRICE	Upon Request





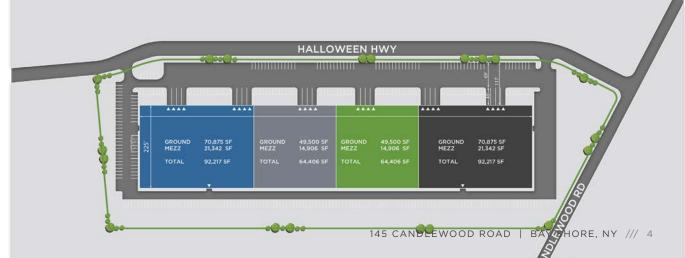
TWO (2) TENANT CONCEPTUAL PLAN	
Tenant 1	<b>156,755 SF Total</b> - 120,412 SF Ground - 36,343 SF Mezz <b>12 Loading Docks 2 Drive-Ins</b>
Tenant 2	156,491 SF Total - 120,338 SF Ground - 36,153 SF Mezz 12 Loading Docks 2 Drive-Ins

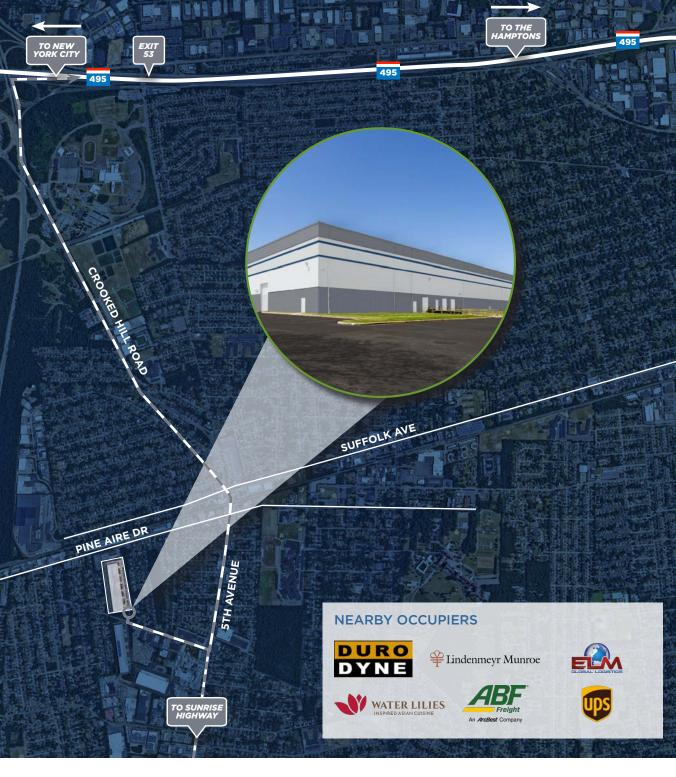
THREE (3) TENANT CONCEPTUAL PLAN		
Tenant 1	107,455 SF Total - 82,615 SF Ground - 24,840 SF Mezzanine 8 Loading Docks 2 Drive-Ins	
Tenant 2	<b>98,447 SF Total</b> - 75,597 SF Ground - 22,850 SF Mezzanine <b>8 Loading Docks</b>	
Tenant 3	107,344 SF Total - 82,538 SF Ground - 24,806 SF Mezzanine 8 Loading Docks 2 Drive-Ins	

FOUR (4) TENANT CONCEPTUAL PLAN		
Tenant 1	92,217 SF Total - 70,875 SF Ground - 21,342 SF Mezzanine 8 Loading Docks 2 Drive-Ins	
Tenant 2	64,406 SF Total - 49,500 SF Ground - 14,906 SF Mezzanine 4 Loading Docks	
Tenant 3	64,406 SF Total - 49,500 SF Ground - 14,906 SF Mezzanine 4 Loading Docks	
Tenant 4	92,217 SF Total - 70,875 SF Ground - 21,342 SF Mezzanine 4 Loading Docks 2 Drive-Ins	









## PROXIMITY TO I-495



Western Suffolk Location, Easy Access To The Long Island Expressway, and Eastern and Western Long Island



2.23 Miles from the Long **Island Expressway Exit 53** 



1,300,000 Residents Within A 30 Minute Radius And An AHHI Of \$168,569



27.6 Miles from JFK **International Airport** 

#### **POPULATION DENSITY / CONSUMERS**

830,800

Consumers in a 30 Minute Radius

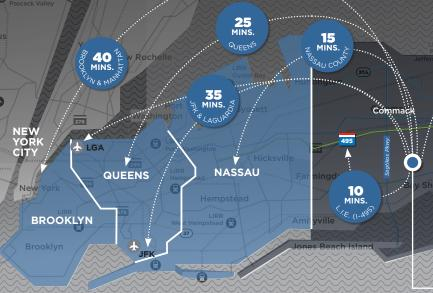
3,149,540

Consumers in a 60 Minute Radius

\$153,678

AHHI In 60 Minute Radius





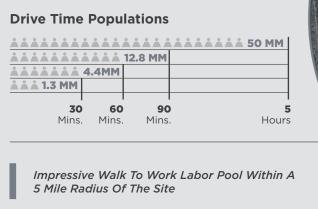
	HAMP
Port Jefferso	on (25A)
rson	SUFFOLK
347	25
LIRR Ronkonkoma	
	495
Ronkonkoma	Shirley
454	- Land
A Later of	
nore Lirr	

		on die
A SA SAGTINGS SACTINGS SACTINGS	145 CANDLEWOOD ROAD	
	A SO PARKWAY	
	PARWAY 111	
2	7	

West Hampton

Hauppauge Innovation Park

DESTINATION	DISTANCE
Deer Park LIRR	1.5 Miles
Southern State Parkway	1.8 Miles
Long Island Expressway	3.6 Miles
Northern State Parkway	4.2 Miles
Queens	24.7 Miles
JFK Airport	34.2 Miles
Brooklyn	35.2 Mlles
LaGuardia Airport	38.8 Miles
Manhattan	39.1 Mlles
Port Newark	59.6 Miles



Southampton

# MODERN INDUSTRIAL WAREHOUSE FACILITY FOR LEASE

145 CANDLEWOOD ROAD BAY SHORE, NY



## FOR MORE INFORMATION, **CONTACT:**

#### FRANK FRIZALONE, SIOR

+1 631 425 1242 Frank.Frizalone@cushwake.com

#### **NICHOLAS GALLIPOLI**

+1 631 425 1217 NickG@cushwake.com

#### **THOMAS DELUCA**

+1 631 425 1237 Thomas.Deluca@cushwake.com

#### **JOHN GIANNUZZI**

+1 631 425 1228 John.Giannuzzi@cushwake.com

#### **DAVID FRATTAROLI**

+1 516 859 6396 David.Frattaroli@cushwake.com

#### **AUSTIN FITZPATRICK**

+1 631 655 2789 Austin.Fitzpatrick@cushwake.com





©2024 Cushman & Wakefield. The material in this presentation (or the information contained within it) is strictly prohibited, unless you have obtained Cushman & Wakefield's prior written consent. The views expressed in this presentation are the views of the author and do not necessarily reflect the views of Cushman & Wakefield in this presentation are the views of the author and do not necessarily reflect the views of Cushman & Wakefield. Neither this presentation nor any part of it shall form the basis of, or be relied upon in connection with any offer, or act as an inducement to enter into any contract or commitment whatsoever. NO REPRESENTATION OR WARRANTY IS GIVEN, EXPRESS OR IMPLIED. AS TO THE ACCURACY OF THE INFORMATION CONTAINED WITHIN THIS PRESENTATION. AND CUSHMAN & WAKEFIELD IS UNDER NO OBLIGATION TO SUBSEQUENTLY CORRECT IT IN THE EVENT OF ERRORS.