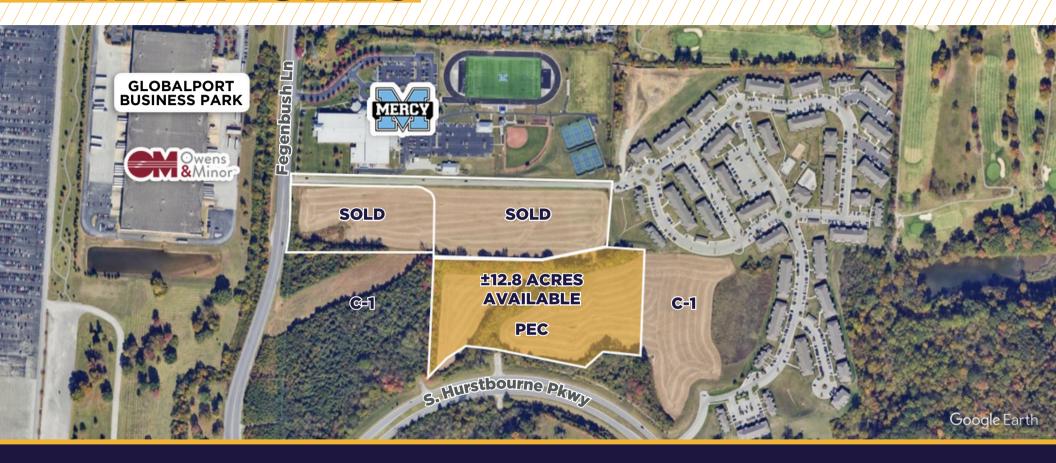
#### TORSALE ±12.8 ACRES



### 7300 S. HURSTBOURNE PKWY

**LOUISVILLE, KY 40228** 

## PROPERTY HIGHLIGHTS

4 to ±12.8 acres available - will divide

Zoned PEC

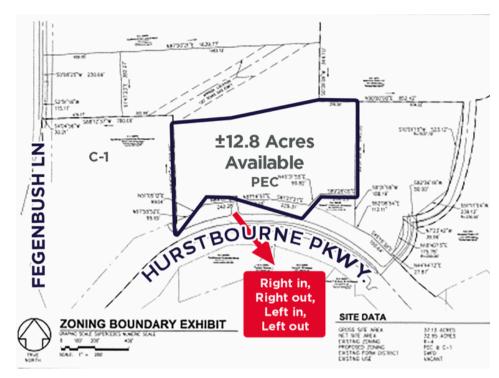
Centrally located with great access to I-65

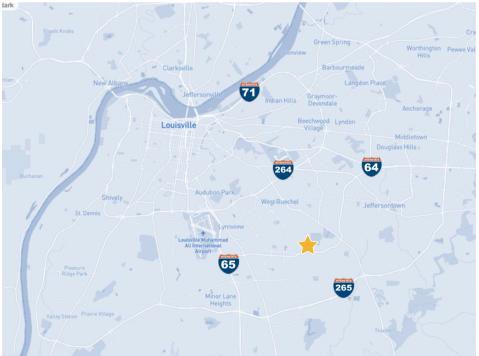
Close proximity to GE, Ford, and UPS Worldport

Fegenbush Lane daily traffic count of 12,660

Hurstbourne Parkway daily traffic count of 20,137

Full ingress/egress: "right in, right out" and "left in, left out" from Hurstbourne Parkway







## PROPERTY LOCATION

# CONTACTION

ROBERT WALKER, SIOR, CCIM

Senior Director rwalker@commercialkentucky.com +1 502 719 3254 **JAKE MILLS, SIOR** 

Senior Associate jmills@commercialkentucky.com +1 502 719 3252



©2025 Cushman & Wakefield. All rights reserved. The information contained in this communication is strictly confidential. This information has been obtained from sources believed to be reliable but has not been verified. NO WARRANTY OR REPRESENTATION, EXPRESS OR IMPLIED, IS MADE AS TO THE CONDITION OF THE PROPERTY (OR PROPERTIES) REFERENCED HEREIN OR AS TO THE ACCURACY OR COMPLETENESS OF THE INFORMATION CONTAINED HEREIN, AND SAME IS SUBMITTED SUBJECT TO ERRORS, OMISSIONS, CHANGE OF PRICE, RENTAL OR OTHER CONDITIONS, WITHDRAWAL WITHOUT NOTICE, AND TO ANY SPECIAL LISTING CONDITIONS IMPOSED BY THE PROPERTY OWNER(S). ANY PROJECTIONS, OPINIONS OR ESTIMATES ARE SUBJECT TO UNCERTAINTY AND DO NOT SIGNIFY CURRENT OR FUTURE PROPERTY PERFORMANCE.