



16211 North Brinson Street Nampa, Idaho 83687

2,675 RSF

### **PROPERTY HIGHLIGHTS**

Lease Rate

\$24.00/RSF FSEJ

**Available** 

Ste. 200 - 2,675 RSF

T.I. Allowance

Negotiable - Contact Agents

Configuration

Private Offices & Open Space

**Building Size** 

19,508 SF (2 Stories)

Lot Size

0.772 Acres

Zoning

GB1 (Gateway Business)

**Availability** 

February 1st, 2025

LockBox

No, Contact Agents



Senior Director Office | Capital Markets +1 208 287 9495

jennifer.mcentee@cushwake.com

#### **BREE WELLS**

Director Office | Capital Markets +1 208 287 9492

bree.wells@cushwake.com

### **BRAYDON TORRES**

Associate
Office | Capital Markets
+1 208 207 9485
braydon.torres@cushwake.com

999 W MAN ST. SUITE 1300, BOISE, IDAHO 83702 | +1 208 287 9500 CUSHMANWAKEFIELD.COM

©2024 Cushman & Wakefield. All rights reserved. The information contained in this communication is strictly confidential. This information has been obtained from sources believed to be reliable but has not been verified. No warranty or representation, express or implied, is made as to the condition of the property (or properties) referenced herein or as to the accuracy or completeness of the information contained herein, and same is submitted subject to errors, omissions, change of price, rental or other conditions, withdrawal without notice, and to any special listing conditions imposed by the property owner(s). Any projections, opinions or estimates are subject to uncertainty and do not signify current or future property performance.



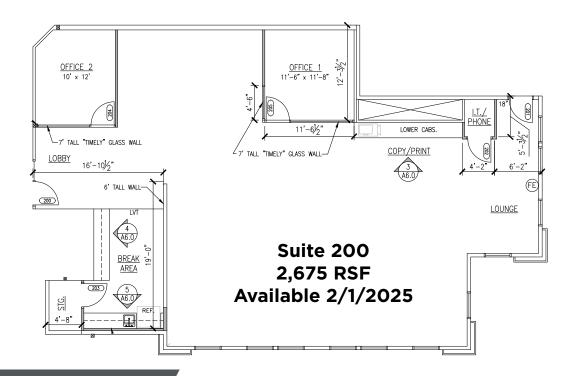


16211 N Brinson Street, Nampa, Idaho 83687

FOR LEASE - 2,675 RSF - \$24.00/SF FSEJ



2ND FLOOR - 2,675 RSF - BUILT-OUT - \$24.00/SF FSEJ



### LISTING FEATURES

- Second floor space available in a Class A 2 story office building in a growing area in Nampa, Idaho negotiable tenant improvement allowance available, contact agents for details
- FF&E can be negotiated
- Common area includes beautiful entry way, restrooms, elevator, multiple stairwells and waiting areas
- One block away from the College of Western Idaho, with over 30,000 students -

### http://cwi.edu/info/facts-glance

- Tenants surrounding the property include Walmart Supercenter, The Ford Idaho Center, several car dealerships, the Ridgecrest Golf Course, 122-room Everhome Suites, other hotels, restaurants, retailers and professional services
- Near the New Amazon Fulfillment Center & the Nampa Gateway Center Tenants include: Edwards Theater, Crunch Fitness, DEFY, JCPenney, Winco, Firehouse Subs, The Joint Chiropractic & more
- North of the \$80 million dollar Saint Alphonsus Nampa medical campus at Garrity and Flamingo



16211 N Brinson Street, Nampa, Idaho 83687

FOR LEASE - 2,675 RSF - \$24.00/SF FSEJ





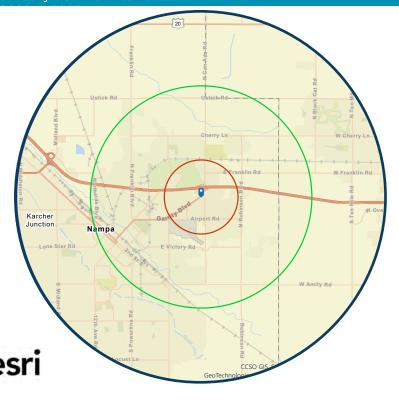


16211 N Brinson Street, Nampa, Idaho 83687

FOR LEASE - 2,675 RSF - \$24.00/SF FSEJ

### - LOCATED IN A HIGH GROWTH AREA IN NAMPA -

In the identified area, the current year population is 124,183. In 2020, the Census count in the area was 114,965. The rate of change since 2020 was 3.49% annually. The five-year projection for the population in the area is 136,356 representing a change of 1.89% annually from 2022 to 2027.





	1 mile	3 miles	5 miles
Population			
2010 Population	2,384	30,640	96,209
2020 Population	3,234	36,346	114,965
2022 Population	3,251	39,081	124,183
2027 Population	3,409	42,739	136,356
2010-2020 Annual Rate	3.10%	1.72%	1.80%
2020-2022 Annual Rate	0.23%	3.28%	3.49%
2022-2027 Annual Rate	0.95%	1.81%	1.89%
2022 Male Population	50.1%	50.0%	49.2%
2022 Female Population	49.9%	50.0%	50.8%
2022 Median Age	36.9	33.1	33.7
Households			
2022 Wealth Index	49	56	62
2010 Households	855	10,382	33,193
2020 Households	1,195	12,790	40,488
2022 Households	1,204	13,730	43,798
2027 Households	1,266	15,025	48,098
2010-2020 Annual Rate	3.40%	2.11%	2.01%
2020-2022 Annual Rate	0.33%	3.20%	3.55%
2022-2027 Annual Rate	1.01%	1.82%	1.89%
2022 Average Household Size	2.65	2.81	2.79
Average Household Income			
2022 Average Household Income	\$69,115	\$77,089	\$81,373
2027 Average Household Income	\$78,275	\$90,023	\$95,554
2022-2027 Annual Rate	2.52%	3.15%	3.27%
Data for all businesses in area	1 mile	3 miles	5 miles
Total Businesses:	467	1,784	3,719
Total Employees:	7,004	21,771	43,105

Source: U.S. Census Bureau, Census 2010 Summary File 1. Esri forecasts for 2022 and 2027. Esri converted Census 2010 data into 2020 geography.



16211 N Brinson Street, Nampa, Idaho 83687

FOR LEASE - 2,675 RSF - \$24.00/SF FSEJ

### LOCATION...LOCATION

Nampa is located about 20 miles west of Boise along Interstate 84. Nampa is a principal city of the Boise-Nampa Metro area (Idaho's largest metropolitan area), and is centrally and ideally located to reach all western U.S. markets.

Nampa is known for it's successful food processing, agribusiness and manufacturing companies, but also has attracted a large mix of retail and restaurants. The City of Nampa's targeted industries of food processing, agribusiness, technology and manufacturing continue to flourish. Back office/shared services, recreation technology and healthcare are industries that are emerging quickly.

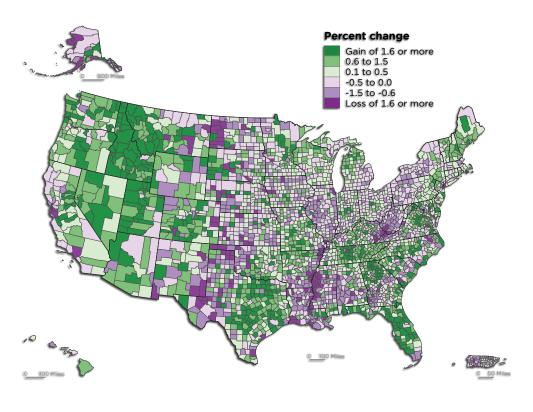


CLICK HERE TO VIEW THE COMPLETE NAMPA REGIONAL OVERVIEW: https://www.cityofnampa.us/711/The-Facts



### WHERE COUNTIES ARE GROWING

Percent Change in Population by County: 2020 to 2021





U.S. Department of Commerce Economics and Statistics Administration U.S. CENSUS BUREAU CENSUS.40V