FOR LEASE 25,500 SF







2700 POWERS AVE, JACKSONVILLE, FL 32207



WWW.SOUTHBOUNDDC.COM

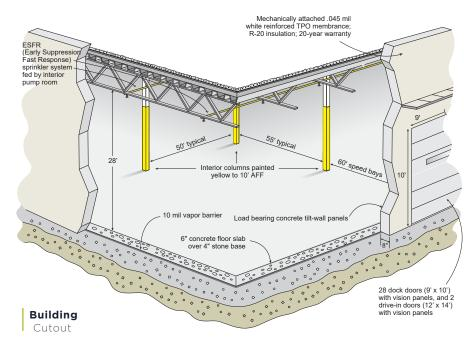


SOUTHBOUND DISTRIBUTION CENTER | POWERS AVE

PROPERTY **HIGHLIGHTS**

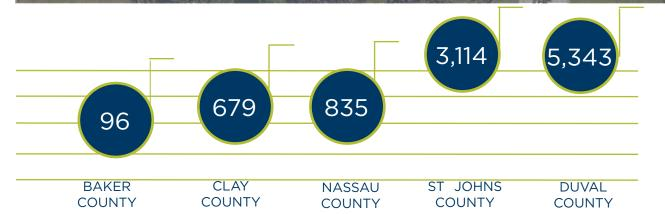
Introducing **SOUTHBOUND DISTRIBUTION CENTER**, a new construction warehouse located in the heart of the Southside. Unique to the market, this **85,000 SF** warehouse has **ABOVE AVERAGE AUTO PARKING** and **OUTSIDE STORAGE** capacity. Southbound Distribution Center is **CENTRALLY LOCATED** within Jacksonville and able to reach almost **990,000 CONSUMERS IN A 30 MINUTE DRIVE**.

,	Available SF:	25,500 SF
,	Building Size:	85,000 SF
,	Office Area:	To-suit
,	Site Area:	7.8 Acres
	Clear Height:	28'
,	Loading Docks:	7
,	Drive In:	1
,	Auto Parking:	28
,	Trailer Parking:	6
,	Year Built:	2022
	Bay Size:	8,500 SF
,	Building Depth:	170'
,	Zoning:	IBP
,	Truck Court:	185'
,	Sprinkler:	ESFR

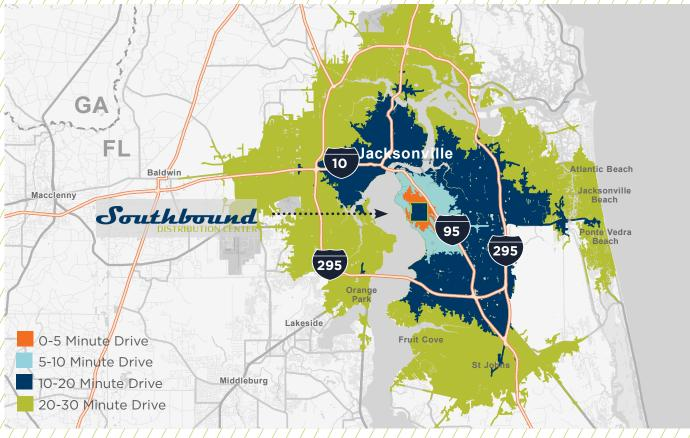




SITE PLAN 25,500 SF SOUTHBOUND DISTRIBUTION CENTER | 2700 POWERS AVE POWERS AVE 28 AUTO SPACES й С LEASED 1⁶50 60, DRIVE-IN VE-IN 7 LOADING DOCKS 60, CONCRETE DOCK APRON DRI 70' **6 TRAILER SPACES** LEASED LOCATION 1.3 Miles to I-95 7 Miles to I-10 9 Miles to I-295



TTD 2020 ANNUAL HOUSING STARTS All Unit Types



CONTACT INFORMATION

TYLER NEWMAN, CCIM

tyler.newman@cushwake.com +1 904 380 8336 1 JACOB HORSLEY

jacob.horsley@cushwake.com +1 904 380 8335 CONSUMER REACH 12,299 WITHIN 5 MINUTE DRIVE

64,586 WITHIN 10 MINUTE DRIVE

462,452 WITHIN 20 MINUTE DRIVE

989,843

WITHIN 30 MINUTE DRIVE Based on 2019 Data from U.S. Census' and ESR







©2022 Cushman & Wakefield. All rights reserved. The information contained in this communication is strictly confidential. This information has been obtained from sources believed to be reliable but has not been verified. NO WARRANTY OR REPERSENTATION, EXPRESS OR IMPLIED, IS MADE AS TO THE CONDITION OF THE PROPERTY (OR PROPERTIES) REFERENCED HEREIN OR AS TO THE ACCURACY OR COMPLETENESS OF THE INFORMATION CONTAINED HEREIN, AND SAME IS SUBMITTED SUBJECT TO ERRORS, OMISSIONS, CHANGE OF PRICE, RENTAL OR OTHER CONDITIONS, WITHDRAWAL WITHOUT NOTICE, AND TO ANY SPECIAL LISTING CONDITIONS IMPOSED BY THE PROPERTY OWNER(S). ANY PROJECTIONS, OPINIONS OR ESTIMATES ARE SUBJECT TO UNCERTAINTY AND DO NOT SIGNIFY CURRENT OR FUTURE PROPERTY PERFORMANCE.