


# **STATELINE LOGISTICS CENTER** 145 STEELE POINT DRIVE, FORT MILL, SC ±64,000 SF AVAILABLE

unmare munter munter



## FOR LEASE **Stateline Logistics Center 145 Steele Point Drive, Fort Mill, SC**



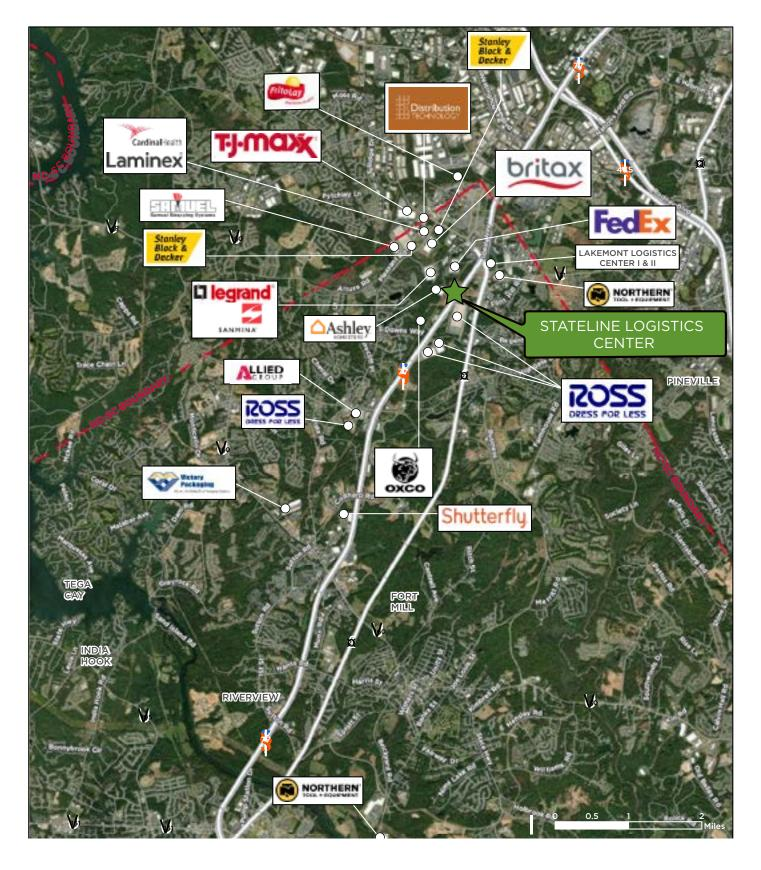
#### **Property Highlights**

Building Size	104,000 SF	Column Spacing	50' x 50' with 60' speed bay
For Lease	16,000 - 64,000 SF	Bay Size	8,000 SF
Construction	Concrete Tilt	Building Depth	160'
Clear Height	24'	Car Parking	123 auto parks
Sprinkler	ESFR	Truck Parking	26 trailer parks
Office Area	To Suit	Dock High Doors	30
Lighting	To Suit	Drive-In Doors	2 (12'x14')

## FOR LEASE **Stateline Logistics Center** 145 Steele Point Drive, Fort Mill, SC



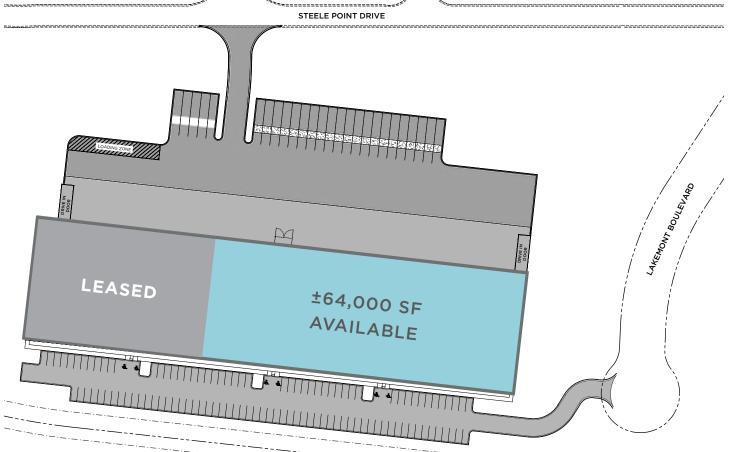
#### **Aerial Map**



### FOR LEASE **Stateline Logistics Center** 145 Steele Point Drive, Fort Mill, SC



#### Site Plan





Matt Treble Director +1 704 335 4430 matt.treble@cushwake.com

Fermin Deoca Director +1 704 335 4436 fermin.deoca@cushwake.com



©2019 Cushman & Wakefield. All rights reserved. The information contained in this communication is strictly confidential. This information has been obtained from sources believed to be reliable but has not been verified. No warranty or representation, express or implied, is made as to the condition of the property (or properties) referenced herein or as to the accuracy or completeness of the information contained herein, and same is submitted subject to errors, omissions, change of price, rental or other conditions, withdrawal without notice, and to any special listing conditions imposed by the property owner(s). Any projections, opinions or estimates are subject to uncertainty and do not signify current or future property performance.