

FOR LEASE

19801-19821 87th Ave. South Kent, WA 98031

Building D

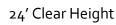


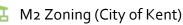
Property Features

| 88 m B | H |
|--------|---|
| 20 M B | 1 |

- Over 1.4 MSF with flexible configurations
- Strategically located with direct access to
 WA-167 (1 mile), I-5 (3miles), and I-405 (4 miles)
- - Superior dock-high and grade-level heavy loading

Located in Kent Valley Submarket





Rail Served by Burlington Northern



Owned By

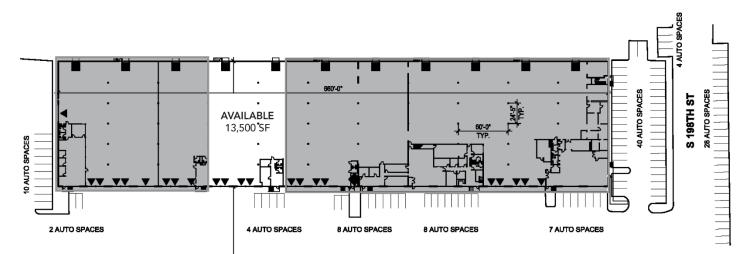




Leasing By

Scott Alan, SIOR Executive Managing Director +1 206 521 0236 scott.alan@cushwake.com Patrick Mullin Executive Managing Director +1 206 521 0265 patrick.mullin@cushwake.com


Floor **Plan**



Property Specifications

- >>>> Space Available: 13,500 SF
- >>>> Office Space: ±1,000 SF
- Dock High Doors: 4 dock high (9'.8" x 10')
- Column Spacing: 60' x 25'

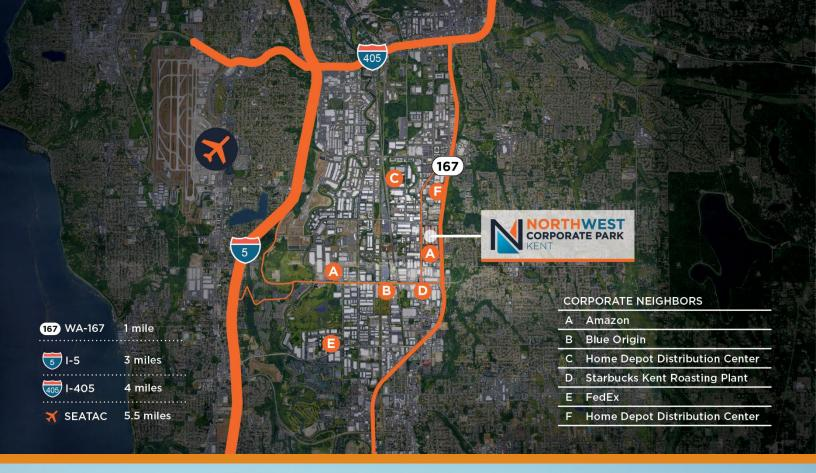
- ➢ Clear Height: 24'
- >>>> Lighting: T-5 Motion Sensor
- >>>> Configuration: The property supports both heavy logistics and manufacturing users in order to accommodate a variety of business needs.



Owned By mapletree



Scott Alan, SIOR Executive Managing Director +1 206 521 0236 scott.alan@cushwake.com Patrick Mullin Executive Managing Director +1 206 521 0265 patrick.mullin@cushwake.com





Owned By

Leasing By





Scott Alan, SIOR Executive Managing Director +1 206 521 0236 scott.alan@cushwake.com

Patrick Mullin Executive Managing Director +1 206 521 0265 patrick.mullin@cushwake.com

©2023 Cushman & Wakefield. All rights reserved. The information contained in this communication is strictly confidential. This information has been obtained from sources believed to be reliable but has not been verified. NO WARRANTY OR REPRESENTATION, EXPRESS OR IMPLIED, IS MADE AS TO THE CONDITION OF THE PROPERTY (OR PROPERTIES) REFERENCED HEREIN OR AS TO THE ACCURACY OR COMPLETENESS OF THE INFORMATION CONTAINED HEREIN, AND SAME IS SUBMITTED SUBJECT TO ERRORS, OMISSIONS, CHANGE OF PRICE, RENTAL OR OTHER CONDITIONS, WITHDRAWAL WITHOUT NOTICE, AND TO ANY SPECIAL LISTING CONDITIONS IMPOSED BY THE PROPERTY OWNER(S). ANY PROJECTIONS, OPINIONS OR ESTIMATES ARE SUBJECT TO UNCERTAINTY AND DO NOT SIGNIFY CURRENT OR FUTURE PROPERTY PERFORMANCE.